

New York City Board of Correction Weekly COVID-19 Update Week of June 13 – June 19, 2020

Overview & Contents

I. Population Change

- 4. Total Population in DOC Custody and Breakdown by Custody Status, June 13 June 19, 2020
- 5. Total Population in DOC Custody, March 16 June 19, 2020
- 6. Total DOC Population by Custody Status, June 13 June 19, 2020
- 7. Total Population in DOC Custody and Breakdown by Key Demographics, June 13 June 19, 2020
- 8. DOC Population in Custody & Population Breakdown by Race/Ethnicity and COVID Housing Designation, June 18, 2020
- 9. Total Population of 50+-Year-Olds in Custody, March 16 June 19, 2020

II. Correctional Health Services (CHS) and Department of Correction (DOC) Updates to the Board of Correction (BOC)

- 11. CHS and DOC Updates to BOC: Summary Table, June 13 June 19, 2020
- 12. People in Custody by COVID-19 Status, June 13 June 19, 2020
- 13. Number of Patients Currently Under Observation by CHS, March 17 June 19, 2020
- 14. Number of Currently Incarcerated Patients with Confirmed COVID-19, March 17 June 19, 2020
- 15. Positive COVID-19 Cases Among Staff, March 16 June 19, 2020

III. Housing

- 17. Number of Open Housing Areas by COVID-19 Housing Designation, June 13 June 19, 2020
- 18. Number and Percent of Open Housing Areas with a COVID-19 Designation, June 13 June 19, 2020
- 19. Key Demographics by COVID-19 Housing Designation, June 13 June 19, 2020
- 20. Number of People In Likely Exposed but Asymptomatic Housing, March 16 June 19, 2020
- 21. Number of People In Confirmed/Symptomatic Housing, March 16 June 19, 2020
- 22. Percentage of People in Custody in Housing Areas with a COVID-19 Housing Designation, March 16 June 19, 2020

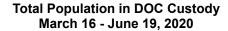
I. Population Change March 16th – June 19th, 2020

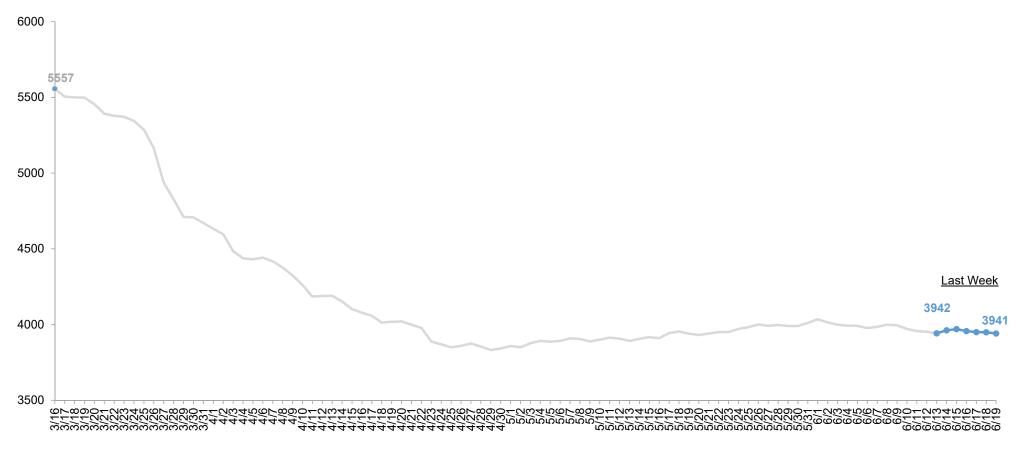
I. Population Change: DOC Population in Custody & Breakdown by Custody Status, June 13 - 19, 2020

BOC Analysis of DOC Population in Custody												
	6/13/2020 (Saturday)	6/14/2020 (Sunday)	6/15/2020 (Monday)	6/16/2020 (Tuesday)	6/17/2020 (Wednesday)	6/18/2020 (Thursday)	6/19/2020 (Friday)					
Total Population in Custody	3942	3962	3970	3957	3950	3949	3941					
Total New Admissions (on previous day)	25	32	19	28	25	29	32					
Breakdown by Custody Status												
Total Pretrial (includes detainees and detainees with open cases and a violation of parole)	3519	3532	3537	3511	3497	3500	3482					
Total City Sentenced (includes city sentenced and city sentenced with open cases and a violation of parole warrant)	89	93	91	89	91	92	92					
Total Held on Technical Parole Violation (with no open case)	172	175	180	193	197	193	203					
Other (includes newly state sentenced, state ready inmates, and state prisoners with a court order)	162	162	162	164	165	164	164					

SOURCE: DOC Inmates in Custody File, automated daily pull from the DOC Inmate Information System (IIS) at 11:00 am

I. Population Change: Total Population in DOC Custody





SOURCE: DOC Inmates in Custody File, automated daily pull from the DOC Inmate Information System (IIS) at 11:00 am

I. Population Change: DOC Population by Custody Status

Total DOC Population by Custody Status, 6/13/2020-6/19/2020 4100 4000 162 3900 162 164 165 164 162 164 4% 4% 4\$ 4% 4% 4% 4% 3800 180 175 172 193 193 197 3700 203 5% 4% 5% 4% 5% 5% 5% 3600 93 91 89 89 92 91 2% 2% 92 2% 2% 2% 2% 2% 3500 3400 3537 3532 3519 3511 3497 3500 3482 88% 89% 88% 88% 88% 88% 88% 3300 3200 6/13/2020 6/14/2020 6/15/2020 6/16/2020 6/17/2020 6/18/2020 6/19/2020 Other Total Held on Technical Parole Violation

(includes newly state sentenced, state ready inmates, and state prisoners with a court order)

Total City Sentenced

(includes subset of city sentenced with violation of parole warrant)

(with no open case)

Total Pretrial (includes subset of detainees with open cases and a violation of parole)

SOURCE: BOC analysis of DOC Inmates in Custody File, automated daily pull from the DOC Inmate Information System (IIS) at 11:00 am

I. Population Change: DOC Population in Custody & Key Demographics, June 13 - 19, 2020

BOC Analysis of DOC Population in Custody											
	6/13/2020	6/14/2020	6/15/2020	6/16/2020	6/17/2020	6/18/2020	6/19/2020				
Total Population in Custody	3942	3962	3970	3957	3950	3949	3941				
Key Demographics NOTE: Categories listed below are not mutually exclusive											
Female	151	151	154	153	153	150	147				
Male	3712	3710	3793	3752	3725	3775	3742				
Transgender Female	13	13	14	14	14	15	15				
Transgender Male	2	2	2	2	2	2	2				
Gender Non-Conforming	0	0	0	0	0	0	0				
Intersex	0	0	0	0	0	0	0				
Unknown Gender	64	86	7	36	56	7	35				
Young Adults (Ages 18-21)	357	361	362	357	356	348	350				
Total 50+ yrs old	514	516	514	508	509	511	511				
Total 50+ yrs old with a Technical Parole Violation	24	25	26	29	29	24	27				
M Designation (Brad H/ Receiving Mental Health Services)	2088	2092	2089	2091	2095	2096	2103				
Total in North Infirmary Command (NIC) (male infirmary patients)	32	33	33	34	34	35	36				
Total Rose M. Singer Center (RMSC) Infirmary (female infirmary patients)	7	7	7	7	7	7	7				

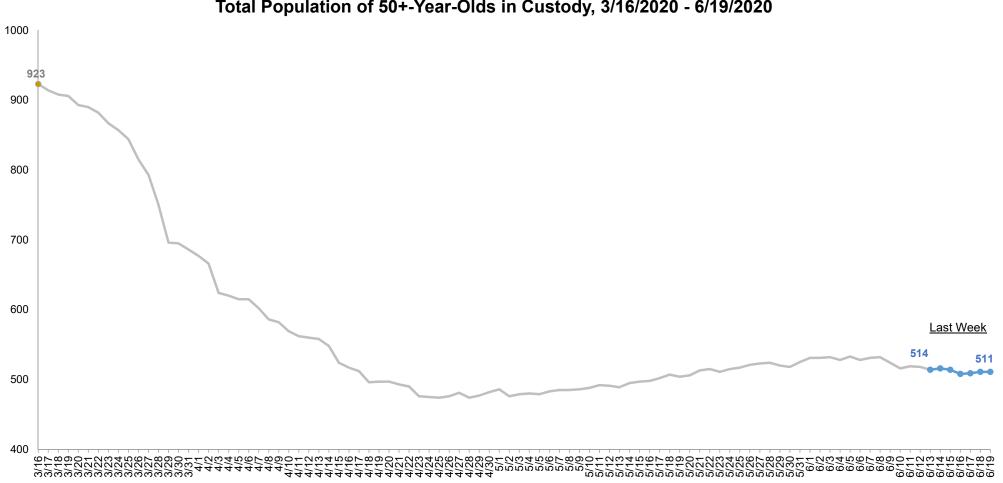
SOURCE: DOC Inmates in Custody File, automated daily pull from the DOC Inmate Information System (IIS) at 11:00 am

I. Population Change: DOC Population in Custody & Population Breakdown by Race/Ethnicity

Breakdown of Population by Race/Ethnicity and Type of Housing 6/18/2020 (as of 11:00 am)										
Race/Ethnicity	Total Population in DOC Custody	% of DOC Population	Total Population in Confirmed or Symptomatic Units	% of Confirmed or Symptomatic Population	Total Population in Likely Exposed but Asymptomatic Units	% of Likely Exposed but Asymptomatic Population				
Asian	56	1.42%	≤10		≤10					
Asian Hispanic	1	0.03%	≤10		≤10					
Black	2181	55.23%	14	60.87%	47	64.38%				
Black Hispanic	105	2.66%	≤10		≤10					
Hispanic	1043	26.41%	≤10		16	21.92%				
Native	7	0.18%	≤10		≤10					
Native Hispanic	2	0.05%	≤10		≤10					
Other	122	3.09%	≤10		≤10					
Unknown	6	0.15%	≤10		≤10					
White	244	6.18%	≤10		≤10					
White Hispanic	174	4.41%	≤10		≤10					
Declined to Self- Report	8	0.20%	≤10		≤10					
Total:	3949	100%	23	100%	73	100%				

NOTE: BOC analysis is based on the housing areas for confirmed COVID-19 patients, symptomatic patients, and likely exposed but asymptomatic units reported by DOC on the previous day (6/17/2020 at 9:00 pm), the DOC Inmates in Custody File on 6/18/2020, which is automated pull from the DOC Inmate Information System (IIS) at 11:00 am, and the Cross-Section file on 6/18/2020.

I. Population Change: Population of 50+-Year-Olds in Custody



Total Population of 50+-Year-Olds in Custody, 3/16/2020 - 6/19/2020

SOURCE: DOC Inmates in Custody File, automated daily pull from the DOC Inmate Information System (IIS) at 11:00 am

II. Correctional Health Services (CHS) and Department of Correction (DOC) Updates to the Board of Correction (BOC)

March 17th – June 19th, 2020

II. CHS and DOC Updates to BOC: Summary Table, June 13 - 19, 2020

Correctional Health Services (CHS) and Depa	rtment of	Correctio	n (DOC) U	pdates to	the Board	of Correct	tion (BOC)
	6/13/202	6/14/202	6/15/202	6/16/202	6/17/2020	6/18/2020	6/19/2020
Patients under observation by CHS*	34	37	33	29	25	21	22
Current patients with confirmed COVID-19**	329	329	329	327	324	323	322
Deaths in custody (in hospital; cumulative)***	3	3	3	3	3	3	3
CHS staff currently under quarantine/ isolation	1	0	0	0	0	0	0
CHS staff with confirmed COVID-19 (cumulative)	198	198	198	198	198	198	198
DOC staff with confirmed COVID-19 (cumulative)	1415	1415	1415	1415	1415	1415	1416

* Confirmed COVID-19 patients and symptomatic patients in DOC facilities, excludes hospitalized patients.

** This metric includes hospitalized patients. A proportion of currently incarcerated patients with confirmed COVID-19 are also represented in the 'under observation' metric above. *** The number of CHS patient deaths does not include patients who may have been diagnosed and treated while in custody and died post-release.

SOURCES: BOC analysis of daily CHS updates to BOC & DOC Inmates in Custody File, automated daily pull from the DOC Inmate Information System (IIS) at 11:00 am

II. CHS and DOC Updates to BOC: People in Custody by COVID-19 Status

June 13 - June 19, 2020 Patients Under Observation by CHS Patients with Confirmed COVID-19 (9%) 366 400 (9%) (9%) (9%) (9%) 363 362 (9%) (9%) 356 349 344 344 350 300 250 (8%) (8%) (8%) 200 (8%) (8%) (8%) 322 329 (8%) 329 329 327 324 323 150 100 50 (1%) 37 (1%) (1%) (1%) (1%) 25 (1%) 21 (1%) 22 34 ์ 33 29 0 June 13 June 14 June 15 June 16 June 17 June 18 June 19 Census= 3942 Census= 3962 Census= 3970 Census= 3957 Census= 3950 Census= 3949 Census= 3941

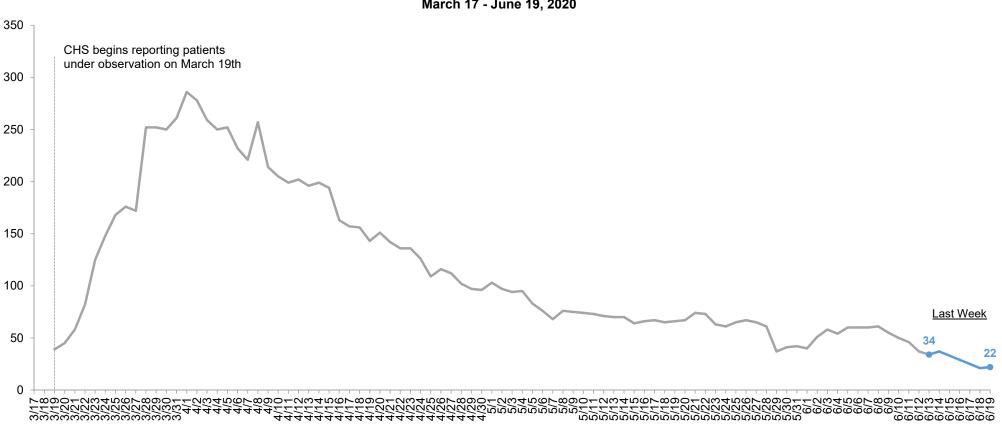
Number and Percent of Patients Under Observation or with Confirmed COVID-19

* People under observation by CHS are confirmed COVID-19 patients or symptomatic patients in DOC facilities. This value excludes hospitalized patients.

* CHS has not reported the cumulative total number of individuals who were confirmed for COVID-19 while in DOC custody; the numbers above reflect the number of confirmed COVID-19 patients who were currently incarcerated as of each date.

SOURCES: BOC analysis of daily CHS updates to BOC & DOC Inmates in Custody File, automated daily pull from the DOC Inmate Information System (IIS) at 11:00 am

II. CHS and DOC Updates to BOC: Patients Currently Under Observation by CHS

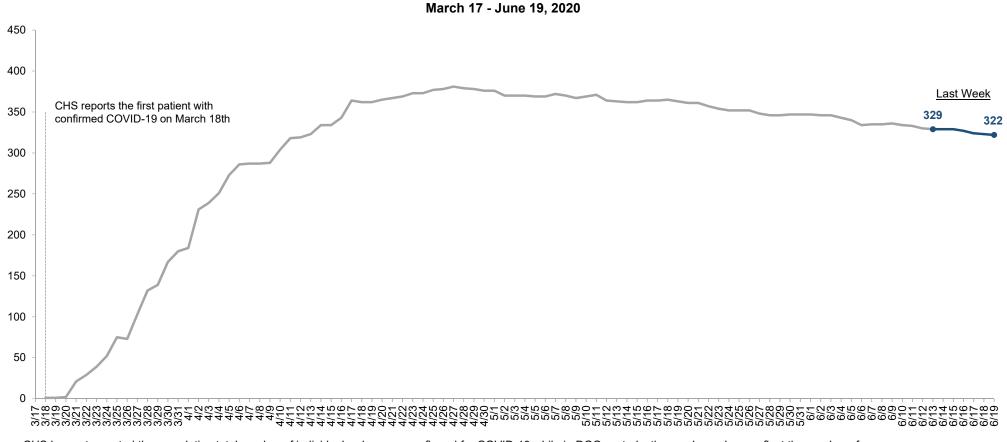


Number of Patients <u>Currently</u> Under Observation by CHS March 17 - June 19, 2020

* Incarcerated patients under observation by CHS include confirmed COVID-19 patients or symptomatic patients in DOC facilities. This number excludes hospitalized patients.

SOURCE: Daily CHS Updates to BOC

II. CHS and DOC Updates to BOC: Currently Incarcerated Patients with Confirmed COVID-19

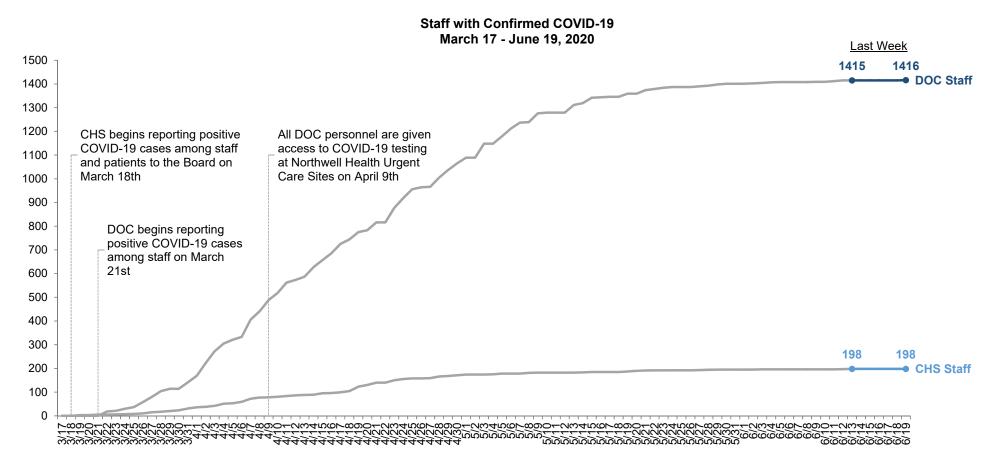


Number of Currently Incarcerated Patients with Confirmed COVID-19

* CHS has not reported the <u>cumulative total</u> number of individuals who were confirmed for COVID-19 while in DOC custody; the numbers above reflect the number of confirmed COVID-19 patients who were <u>currently</u> incarcerated as of each date.

SOURCE: Daily CHS Updates to BOC

II. CHS and DOC Updates to BOC: Staff with Confirmed COVID-19 (cumulative)



CHS and DOC report the cumulative total of staff members who have tested positive for COVID-19. CHS does not report the cumulative total of incarcerated people who have tested positive for COVID-19; therefore, it would be inappropriate to compare staff totals to the number of currently incarcerated patients with COVID-19 in slide 8.
SOURCES: CHS and DOC Daily Updates to BOC

III. Housing <u>March 16th – June</u> 19th, 2020

III. Housing: Housing Areas by COVID-19 Housing Designation,* June 13 - 19, 2020

	6/13/2020	6/14/2020	6/15/2020	6/16/2020	6/17/2020	6/18/2020	6/19/2020
Total Number of Open Housing Areas (as of 11:00 am)	236	234	234	232	232	231	230
Total Housing Areas for Confirmed COVID-19 Patients and Symptomatic Patients on Previous Day	8	8	8	8	8	6	6
Total Housing Areas for Likely Exposed but Asymptomatic Individuals on Previous Day	6	6	5	5	5	5	5

NOTE: BOC analysis is based on the housing areas for likely exposed but asymptomatic individuals, confirmed COVID-19 patients, and symptomatic patients reported by DOC on the previous day (time of DOC reports ranging from 7:00pm to 9:00pm)

III. Housing: Housing Areas with a COVID-19 Housing Designation*

confirmed COVID-19 patients.

June 13 - June 19, 2020 Confirmed COVID-19 or Symptomatic Housing Likely Exposed but Asymptomatic Housing 16 (6%) (6%) 14 14 (6%) 13 (6%) (6%) 14 13 13 (5%) (5%) 12 11 11 (3%) (3%) (2%) (2%) (2%) 6 6 10 (2%) 5 (2%) 8 5 6 (3%) (3%) (3%) (3%) (3%) 4 8 8 8 8 8 (3%) (3%) 6 6 2 0 June 14 June 15 June 16 June 17 June 18 June 19 June 13 Total Open Housing **Total Open Housing** Total Open Housing **Total Open Housing Total Open Housing** Total Open Housing Total Open Housing Areas= 236 Areas= 234 Areas= 234 Areas= 232 Areas= 232 Areas= 231 Areas= 230

Number and Percent of Open Housing Areas with a COVID-19 Designation

* DOC uses three COVID-19-related housing designations: (1) one for likely exposed but asymptomatic individuals, (2) one for exposed and symptomatic individuals, and (3) one for

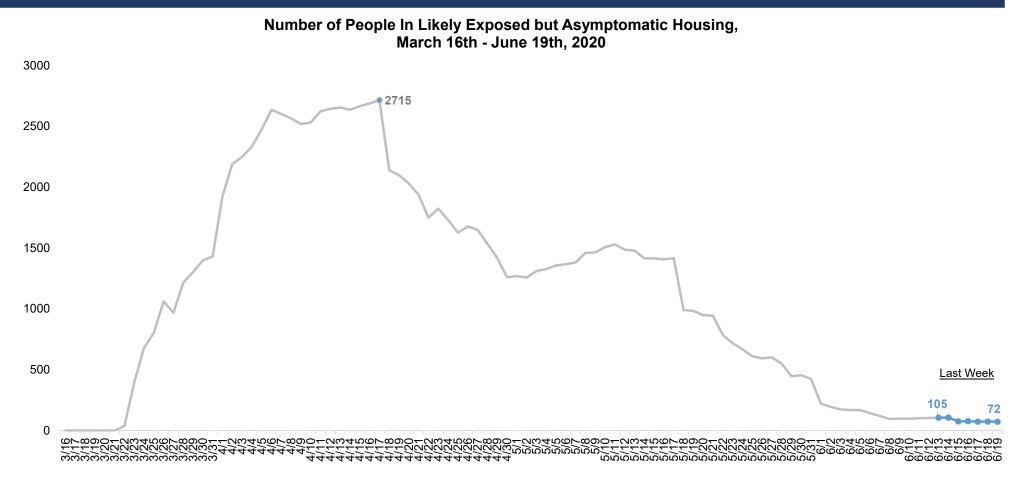
SOURCES: BOC analysis of daily DOC updates to BOC & DOC Inmates in Custody File, automated daily pull from the DOC Inmate Information System (IIS) at 11:00am. BOC analysis is based on the COVID-19 housing unit designations reported by DOC on the previous day (time of DOC reports ranging from 7:00pm to 9:00pm).

III. Housing: Key Demographics by COVID-19 Housing Designation, June 13 - 19, 2020

	6/13/2020	6/14/2020	6/15/2020	6/16/2020	6/17/2020	6/18/2020	6/19/2020
Likely Exposed but Asymptomatic							
Total People in Exposed but Asymptomatic Units (as of 11:00am) Note: Categories below are not mutually exclusive.	105	106	75	76	73	73	72
50+ Years Old	≤10	≤10	≤10	≤10	≤10	≤10	≤10
Young Adults (Ages 18-21)	≤10	≤10	≤10	≤10	≤10	≤10	≤10
M-Designation	51	51	37	37	37	37	35
Female	≤10	≤10	≤10	≤10	≤10	≤10	≤10
Men	98	99	68	69	66	66	65
Transgender Female	≤10	≤10	≤10	≤10	≤10	≤10	≤10
Transgender Male	≤10	≤10	≤10	≤10	≤10	≤10	≤10
Gender Non-Conforming	≤10	≤10	≤10	≤10	≤10	≤10	≤10
Intersex	≤10	≤10	≤10	≤10	≤10	≤10	≤10
Unknown Gender	≤10	≤10	≤10	≤10	≤10	≤10	≤10
Confirmed and Symptomatic							
Total Patients in Housing Areas Used for COVID- 19 Patients and Symptomatic Patients (as of 11:00am) Note: Categories below are not mutually exclusive.	33	38	33	27	25	23	24
50+	≤10	≤10	≤10	≤10	≤10	≤10	≤10
Young Adults (Ages 18-21)	≤10	≤10	≤10	≤10	≤10	≤10	≤10
M-Designation	23	24	21	17	18	16	17
Female	≤10	≤10	≤10	≤10	≤10	≤10	≤10
Male	29	31	30	23	22	20	21
Transgender Female	≤10	≤10	≤10	≤10	≤10	≤10	≤10
Transgender Male	≤10	≤10	≤10	≤10	≤10	≤10	≤10
Gender Non-Conforming	≤10	≤10	≤10	≤10	≤10	≤10	≤10
Intersex	≤10	≤10	≤10	≤10	≤10	≤10	≤10
Unknown Gender	≤10	≤10	≤10	≤10	≤10	≤10	≤10

NOTE: BOC analysis is based on the housing areas for likely exposed but asymptomatic individuals, confirmed COVID-19 patients, and symptomatic patients 19 reported by DOC on the previous day (time of DOC reports ranging from 7:00pm to 9:00pm)

III. Housing: People in Likely Exposed but Asymptomatic Housing



* DOC uses three COVID-19-related housing designations: (1) one for likely exposed but asymptomatic individuals, (2) one for exposed and symptomatic individuals, and (3) one for confirmed COVID-19 patients.

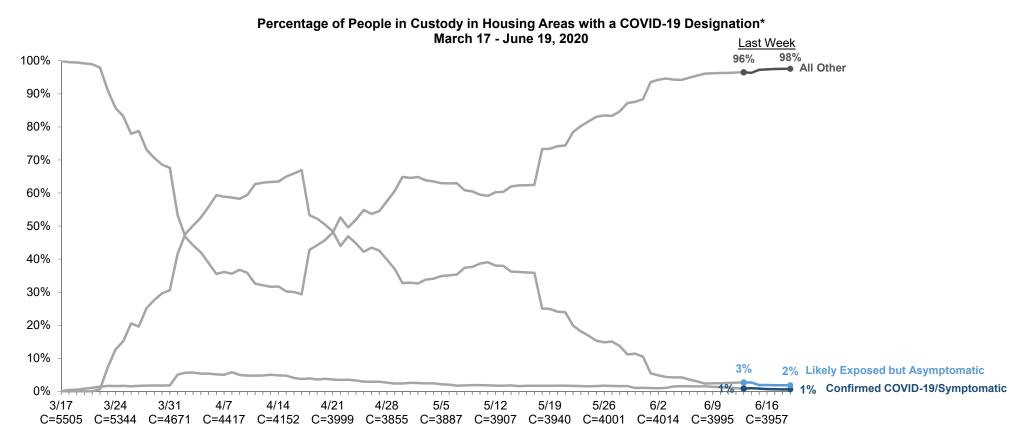
SOURCES: BOC analysis of daily DOC updates to BOC & DOC Inmates in Custody File, automated daily pull from the DOC Inmate Information System (IIS) at 11:00am and the housing units for exposed but asymptomatic patients identified by the Department as of the previous day (time of DOC reports ranging from 7:00pm to 9:00pm).

III. Housing: People in Confirmed/Symptomatic Housing Number of People In Confirmed/Symptomatic Housing, March 16 - June 19th, 2020 Last Weel

* DOC uses three COVID-19-related housing designations: (1) one for likely exposed but asymptomatic individuals, (2) one for exposed and symptomatic individuals, and (3) one for confirmed COVID-19 patients.

SOURCES: BOC analysis of daily DOC updates to BOC & DOC Inmates in Custody File, automated daily pull from the DOC Inmate Information System (IIS) at 11:00am and the housing units for confirmed and symptomatic patients identified by the Department as of the previous day (time of DOC reports ranging from 7:00pm to 9:00pm).

III. Housing: Percentage of People in Custody in Housing Areas with a COVID-19 Housing Designation



* DOC uses three COVID-19-related housing designations: (1) one for likely exposed but asymptomatic individuals, (2) one for exposed and symptomatic individuals, and (3) one for confirmed COVID-19 patients.

SOURCES: BOC analysis of daily DOC updates to BOC & DOC Inmates in Custody File, automated daily pull from the DOC Inmate Information System (IIS) at 11:00am. BOC analysis is based on the COVID-19 housing unit designations reported by DOC on the previous day (time of DOC reports ranging from 7:00pm to 9:00pm)..