# HAZARDOUS MATERIALS MANAGEMENT IN NEW YORK CITY

2021 Annual Report





Bill de Blasio Mayor

Vincent Sapienza, P.E. Commissioner



October 1, 2021

If am pleased to present the New York City Department of Environmental Protection's (DEP) 2021 Hazardous Materials Management Annual Report. You will find data from reporting year 2020 and fiscal year 2021 as required by Local Laws 26 and 92, also known as the "Community Right-to-Know Laws," as well as information about DEP's comprehensive Right-to-Know Program. Community Right-to-Know Laws require facilities to report information about hazardous substances they store, use, and process. Having a database of this information protects community members, facility workers, emergency response personnel, and the environment, in the event of an accidental or other release of hazardous substances.

In the past year, DEP performed 10,525 inspections of facilities that store hazardous substances to ensure compliance under the Right-to-Know Law.

To learn more about DEP's Right-to-Know Program, please visit our website at nyc.gov/dep, or contact the Right-to-Know Program by email at deptier2@dep.nyc.gov, by phone at 718-595-4659 or write to us at:

Right-to-Know Program
New York City Department of Environmental Protection
59-17 Junction Boulevard
Flushing, New York, 11373-5108.

We all need to work together to keep our communities safe. So if you see or hear about materials that could be hazardous, please contact 311.

Thank you.

Sincerely,

Vincent Sapienza, P.E.

Commissioner

# **TABLE OF CONTENTS**

- 5 Introduction
- 6 Analysis of the Citywide Facility Inventory Database
- 9 Facility Right-to-Know (RTK) Inspections
- 12 Risk Management Plans
- 13 Emergency Response
- 16 Toxic Chemical Releases
- 19 Administrative Information



### INTRODUCTION



In 1987, the New York City Hazardous Materials Emergency Response Law, or "Spill Bill," was ratified by New York State. The law recognizes the need to protect human health and the environment against the accidental or threatened release of hazardous substances, and gives the New York City Department of Environmental Protection (DEP) the authority to respond to such releases.

Local Law 26 of 1988, the Community Right-to-Know (RTK) Law, requires the City to effectively regulate the storage, use, and handling of hazardous substances. As part of the law, DEP oversees the use and storage of hazardous substances that pose a threat to public health and the environment in the city through its Right-to-Know Program.

The RTK Program manages the reporting and storage of hazardous substances by requiring businesses and facilities to annually file a report detailing the quantity, location, and chemical nature of every hazardous substance stored within their facilities throughout the five boroughs. The program also grants DEP the authority to enforce action by issuing Commissioner's Orders and Notices of Violation to help ensure safety and stability in regulation of hazardous substance and compliance under the Spill Bill and RTK Law. The RTK is comprised of Industrial Hygienist who possess the formal education and technical expertise to enforce Local Law 26 of 88. The reported information gathered from facilities is tallied and stored in the Citywide Facility Inventory Database (CFID) that is readily made available to city, state, and federal agencies during emergency responses.

The goal of the Right-to-Know Program and the Citywide Facility Inventory Database is to enhance preparedness and to minimize the number of hazardous substance releases that may put emergency responders and the public at risk. These hazardous substances or materials are also referred to as HazMat.

DEP's Bureau of Police and Security's Division of Emergency Response and Technical Assessment (DERTA) is the group within DEP authorized to implement and enforce the Right-to-Know Law. DERTA is a specially trained emergency response unit that responds to hazardous substance releases. The HazMat responders are comprised of chemists and engineers who possess the formal education, technical and tactical expertise required to effectively carry out emergency responses collectively by enforcing the Spill Bill and the Right-to-Know Law.

All the information for DERTA's HazMat responses is archived in an agency-wide response database. The database consists of detailed information regarding the location of an incident, the incident description, the types of chemicals involved, and the emergency response action taken for remediation.

DEP has prepared the New York City Hazardous Materials Management 2021 Annual Report according to §24-715 of Local Law 26 of 1988.

# ANALYSIS OF THE CITYWIDE FACILITY INVENTORY DATABASE (CFID)

#### **Citywide Facility Inventory Database**

On or before March 1 of each year, facilities that store hazardous substances are required under the Right-to-Know Law to file their inventory through DEP's Right-to-Know Program. Facility Inventory Forms (FIF) are submitted to provide detailed quantitative information for substances stored during each fiscal year. DEP collects and archives the reported information in the Citywide Facility Inventory Database (CFID). The CFID data is collected under both the New York City Community Right-to-Know Law (RTK) and Title III of the Superfund Amendments and Reauthorization Act (SARA).

The CFID currently contains 12,791 reporting facilities within New York City. During fiscal year 2021, 380 new facilities entered into the database 298 facilities became exempt from filing, and 441 went out of business.

DERTA's Tier II online system, simplifies the Right-to-Know Program filing process.

The comprehensive information collected by the Right-To-Know Program includes:

- Facility Inventory Forms
- Safety Data Sheet (SDS) for each reportable chemical
- Risk Management Plans (RMPs), if required
- Site Plans indicating storage location
- Notice of accidental spills and releases
- Extremely Hazardous Substance/Regulated Toxic Substance Reports
- Name(s) of emergency coordinators at extremely hazardous substance facilities.

The information contained within the CFID is often used by the New York City Police Department, the Fire Department of New York, and the New York City Office

#### Facilities in CFID Reporting Hazardous Substances by Community Board

Community Board	Bronx	Brooklyn	Manhattan	Queens	Staten Island
1	183	350	649	502	363
2	139	233	306	389	192
3	69	129	226	142	176
4	149	94	455	164	
5	99	251	1296	248	
6	110	178	440	98	
7	100	194	219	383	
8	105	87	304	138	
9	120	79	109	166	
10	127	125	100	148	
11	157	155	135	129	
12	210	170	188	288	
13		130		238	
14		129		88	
15		143			
16		71			
17		184			
18		242			
TOTAL:	1,568	2,944	4,427	3,121	731

Total Number Of Facilities In CFID -12,791

of Emergency Management. After a comprehensive review process, DEP may provide information deemed suitable based upon internal policy, to elected officials, the public, and the city's Local Emergency Planning Committee to further increase safety awareness.

#### **Extremely Hazardous Substances (Top 20)**

Of the 4,956 hazardous substances regulated by the New York City Community Right-to-Know law, only 590 are considered to be Extremely Hazardous Substances (EHS). The EPA developed a list of 474 chemicals that are considered EHS based on the toxicity exhibited by their potential to cause death or serious health effects. Each substance was assigned a Threshold Planning Quantity by EPA that triggers the need to report under §302 of SARA Title III. The EHS list and its threshold planning quantities are intended to help communities focus on the substances and facilities of the most immediate concern for the protection of public safety, and for emergency planning and response.

It is important to note that the use of EHS can be an integral part of a business. For example, the telecommunications industry in New York City uses an EHS, sulfuric acid contained in batteries which comprise the back-up power systems necessary in the case of electrical power failure. There is no community exposure to sulfuric acid in this case unless there is an accidental release. A community may be exposed to chemicals utilized by businesses that provide services we all use on a regular basis.

Facilities that use and store EHS at or above the Threshold Planning Quantity are required to submit a Risk Management Plan (RMP) to DEP.

The table below depicts the 20 most frequently reported Extremely Hazardous Substances in New York City. A facility can report an EHS more than once, therefore the frequency column in the table indicates the number of times a substance is reported not the number of facilities.

### Most Frequently Reported Extremely Hazardous Substances - Top 20

Rank	CAS Number	Chemical Name	Frequency Reported
1	7664-93-9	SULFURIC ACID	8606
2	50-00-0	FORMALDEHYDE	1139
3	7722-84-1	HYDROGEN PEROXIDE	447
4	108-95-2	PHENOL	419
5	7664-39-3	HYDROFLUORIC ACID	388
6	7664-41-7	AMMONIA	334
7	108-05-4	VINYL ACETATE	246
8	26628-22-8	SODIUM AZIDE	244
9	67-66-3	CHLOROFORM	178
10	7697-37-2	NITRIC ACID	170
11	123-31-9	HYDROQUINONE	156
12	79-06-1	ACRYLAMIDE	115
13	151-50-8	POTASSIUM CYANIDE	113
14	75-56-9	PROPYLENE OXIDE	93
15	7647-01-0	HYDROCHLORIC ACID	86
16	129-00-0	PYRENE	82
17	143-33-9	SODIUM CYANIDE	60
18	7487-94-7	MERCURIC CHLORIDE	59
19	62-53-3	ANILINE	57
20	108-91-8	CYCLOHEXYLAMINE	53

# **Top Five Industries Reporting to RTK** by Borough

The "North American Industry Classification System," or NAICS code, is a number assigned by the Federal government to businesses, which identifies the industrial category to which any given business belongs.

More than half of all facilities in the CFID are industries that are identified by the following five NAICS Codes:

- 517210 Cellular and Other Wireless Telecommunications.
- 811111 General Automotive Repair,
- 811121 Automotive Body, Paint and Interior Repair & Maintenance,
- 812320 Dry Cleaning Services, and
- 517110 Wired Telecommunications Carriers.

The number of NAICS facilities in the CFID is shown in the table below.

The number of facilities in the CFID with these NAICS codes is shown in the table below. The total number of reporting facilities in CFID is 12,791. The table below indicates that the 8,977 facilities in the top five reporting industries encompass 70% of the CFID.

Cellular and Other Wireless Telecommunications (56%) and General Automotive Repair (21%) are the top two industries filing with the Right-to-Know Program, followed by Automotive Body, Paint and interior Repair & Maintenance, Dry Cleaning Services and Wired Telecommunications Carriers.

Approximately 32% of the 8,977 facilities comprising the top five NAICS codes are located in Manhattan and most of them are Cellular and Other Wireless Telecommunications. Queens contains the second highest number of facilities in these categories with 25% and Brooklyn contains the third highest number of facilities in these categories with 24%. The Bronx and Staten Island have 13% and 6% of the facilities in these NAICS codes respectively.

#### Top Five Industries in CFID Reporting to RTK by Borough

NAICS Code	Facility Type			Total	Percent			
		Bronx	Brooklyn	Manhattan	Queens	Staten Island	by NAICS	of CFID
517210	Cellular and Other Wireless Telecommunications	554	1,125	2,053	1035	249	5,016	56%
811111	General Automotive Repair	345	584	91	705	169	1,894	21%
811121	Automotive Body, Paint and Interior Repair & Maintenance	162	242	26	321	69	820	9%
812320	Dry Cleaning Services	80	165	87	140	42	514	6%
517110	Wired Telecommunications Carriers	28	50	590	53	12	733	8%
Total Nu	mber of Facilities	1,169	2,166	2,847	2,254	541		
Borough as percent of City		13%	24%	32%	25%	6%		
Total		,					8,977	100%

# FACILITY RIGHT-TO-KNOW (RTK) INSPECTIONS

With a total of 12,791 facilities reporting annually, the Right-to-Know program grants DEP the jurisdiction to enforce the Right-to-Know Law by conducting facility inspections on a regular basis throughout the city. The inspections involve a full site inventory analysis that includes an assessment in the proper storage and segregation of hazardous substances by class. Class is usually related to chemical compatibility and hazardous characteristics such as corrosivity, flammability and toxicity. Scheduled inspections performed by DERTA personnel confirm the quantities of hazardous substances reported by the facility in the Citywide Facility Inventory Database (CFID).

If the facility is located in a flood zone, in addition to the safe storage principles, its also mandated: the facility stores chemicals in locations less likely to be flooded; elevate chemicals off the ground when possible; lock and secure storage cabinets to fixed structures; keep caps and lids on all chemical containers tightly closed to prevent water from entering containers in case of flooding; keep the number and quantity of stored chemicals to a reasonable minimum; use concrete or fixed solid structures as secondary containment; securely anchor above-ground storage tanks and all tanks (including underground) be tightly capped and vented, and other openings that are not liquid-tight must be extended above the 100-year floodplain level. Storing and processing of water reactive chemicals or any chemical that may become flammable, explosive, or pose other environmental danger in case of flooding are prohibited in the 100-year floodplain.

There are many facilities that are required to comply with the RTK Law, and they may not be aware of that requirement. DERTA locates new facilities by searching for specific trades using phone directories or lists of facilities compiled by specific North American Industry Classification System that may be procured from information groups. Oftentimes, citizen complaints to 311 may lead DERTA to businesses that are required to file but have not done so. In those cases, an inspection of the facility is performed and the business is given an allotted time to file under the RTK law. New facilities are also identified by performing "survey" inspections. These are inspections performed on businesses that are not in the CFID but are adjacent to or on the same block as the routine facility inspections.

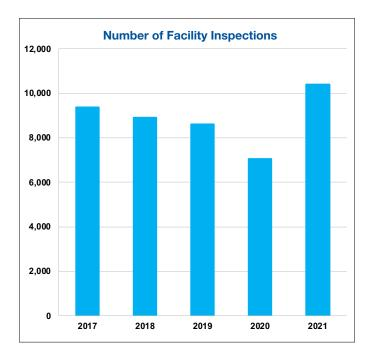
During an emergency response, DERTA also conducts immediate (unscheduled), RTK inspections of facilities responsible for hazardous substance releases involving odors or spills. These inspections may result in the finding of hazardous substances that have been unreported by the facility. Such findings require the facilities to file under the RTK Law. In addition these findings allow DERTA to issue a Commissioner's Order and a Notice of Violation if the facility does not comply with the order.



# **Facilities Inspected for Fiscal Years 2017-2021**

Iln Fiscal Year 2021, DERTA completed 9,937 facility inspections and 588 Con Edison transformer inspections with a grand total of 10,525 inspections completed.

The table below indicates the number of DERTA inspections performed in Fiscal Year 2021.



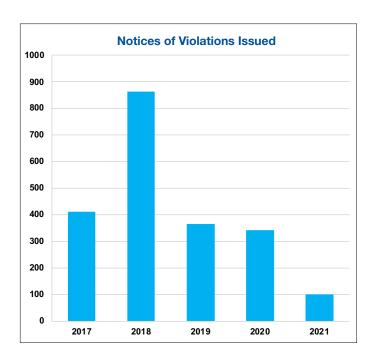
## Facility Inspections Completed in FY 2021


Community Board	Bronx	Brooklyn	Manhattan	Queens	Staten Island
1	153	353	243	471	376
2	214	138	173	418	148
3	92	70	63	80	121
4	125	65	250	113	
5	90	252	739	287	
6	134	146	233	53	
7	55	223	103	378	
8	60	84	200	82	
9	125	52	37	154	
10	121	84	39	127	
11	153	128	78	103	
12	209	197	76	344	
13		115		238	
14		81		77	
15		128			
16		77			
17		217			
18		192			
Total by Borough	1531	2602	2234	2925	645

#### **Notices of Violations Issued**

The Right-to-Know Program is authorized to issue Notices of Violation to facilities for failure to submit completed Facility Inventory Forms, improper labeling of hazardous substance containers, failure to submit Safety Data Sheets (SDS), and failure to submit a Risk Management Plan. The majority of violations this year were issued for failure to submit a Facility Inventory Form. DERTA issued 101 Notices of Violation to facilities for non-compliance with reporting requirements.

The table and graph show the number of violations issued for Fiscal Years 2017-2021.





#### Notices Of Violation Issued for Fiscal Year 2017 - 2021

Time of Violations	Number Of Violations Issued								
Type of Violations	2017	2018	2019	2020	2021				
Failure to File FIF	393	851	362	331	97				
Failure to submit SDS	2	0	0	0	0				
Failure to provide copies of FIF & SDS to emergency responders	0	4	0	4	0				
Failure to Meet Labeling Requirement	0	2	0	4	1				
Failure to Grant Access	6	3	3	1	3				
Failure to File RMP	9	1	0	1	0				
Total Violations	410	861	365	341	101				

## **RISK MANAGEMENT PLANS**

According to Local Law 92 of 1993, any facility that stores Extremely Hazardous Substances (EHS) or regu-lated toxic substances listed under this law in quantities exceeding federally determined thresholds are required to file a Risk Management Plan (RMP). As per federal law these facilities must submit a new RMP every five years. Currently, there are 364 registered RMP facilities operating within the five boroughs. Since the enactment of this law, many facilities have significantly reduced their inventories of EHS to levels below reportable thresholds limits, resulting in reduced risks to facility workers, emergency response personnel, and the community.

For the 2020 reporting year, 11 new RMPs have been received, 71 facilities have reported updates to their plans, and 114 affidavits have been received indicating that no change has been made to their facility's RMP and 25 inspections were completed.

On March 1 of each year, a facility must submit either an affidavit stating there have been no changes from the previous calendar year, or they must provide an updated RMP. The table below indicates facilities that have filed an RMP.

#### **Facility Risk Management Plans**

Community Board	Bronx	Brooklyn	Manhattan	Queens	Staten Island
1	8	7	46	21	9
2	5	15	4	6	7
3	4	3	4		5
4	2	3	23	3	
5	3	10	36	5	
6	1	1	15	5	
7	1	8	9	15	
8	2	2	7	2	
9	2	1	2	1	
10	4	2		3	
11	3	2	3	1	
12	1	2	6	5	
13		2		5	
14		3		5	
15		5			
16		2			
17		2			
18		5			
Total by Borough	36	75	155	77	21

# **EMERGENCY RESPONSE**



#### **Emergency Response Activities**

DERTA's HazMat Emergency Response originated in DEP's Bureau of Science and Technology in the 1970s. The team consists of specially trained responders known as HazMat Specialists.

DERTA's HazMat Specialists, who possess an exceptionally high level of training in emergency response, are on call 24/7. Under the Citywide Incident Management System, HazMat emergency responders arrive at a potentially dangerous site to perform chemical identification of hazardous substances. To ensure maximum safety and security, the response team determines zones of delineation and develops strategies on proper containment, mitigation, disposal, and decontamination procedures.

Determining an effective mitigation strategy of the site relies heavily on on-site wet chemistry analysis and a sampling of the unknown chemical (in air, water or soil.) This technique ensures an accurate chemical

identification and determines whether or not the hazardous substance can be safely transported off the contaminated site without causing injury or harm to emergency response personnel, the community, and the environment. The chemical identification process also determines the proper containment protocol required for transport and disposal under strict accordance with the United States Department of Transportation Federal Regulations and Guidelines.

DERTA's HazMat team utilizes the latest advanced equipment and analytical instruments, specifically designed for field use, to identify dangerous agents and hazardous unknown chemicals. The low-level detection equipment allows the team to conduct high-tech environmental monitoring for special events throughout the city, working alongside federal, state and local law enforcement agencies to immediately assess any potential chemical hazard if and when it develops. DERTA also conducts air plume dispersion modeling to perform risk assessments.

# **EMERGENCY RESPONSE (Continued)**

DERTA's responsibility to the City is to ensure that any accidental release or intentional release of a hazardous substance be contained, controlled and remediated without endangering the community and the environment.

#### **Enforcement Action**

Title 24, Chapter 6 of the New York City Administrative Code, also known as the New York City Hazardous Substances Emergency Response Law (L.L. 42/87) or "Spill Bill," was enacted to authorize DEP to respond to emergencies or intentional releases of hazardous substances into the environment.

In the event of a hazardous chemical release, the bill authorizes the Commissioner of DEP to issue an order to the accountable party. The order stipulates a series of remedial instructions involving mitigation to be performed immediately by licensed contractors within a timely manner, as estimated by DERTA and agreed to by the responsible party. Failure or a refusal to comply with the Commissioner's Order results in the issuance of a Notice of Violation (NOV). A failure to notify DEP of a hazardous substance release also incurs the issuance of a Notice of Violation.

During Fiscal Year 2021, DERTA issued 6 Commissioner's Orders of which 41 NOVs were served for failure to comply with the Commissioner Orders.

# Public Safety and Cost Reduction Mitigation Initiative

#### Mitigation and Removal

As a progressive measure in the mitigation and removal of hazardous waste throughout the five boroughs, DERTA formulated and developed its own tactical plan in dealing with removal of abandoned hazardous substances off-site as a cost cutting strategic alternative, if and when a responsible party is unidentifiable or unknown.

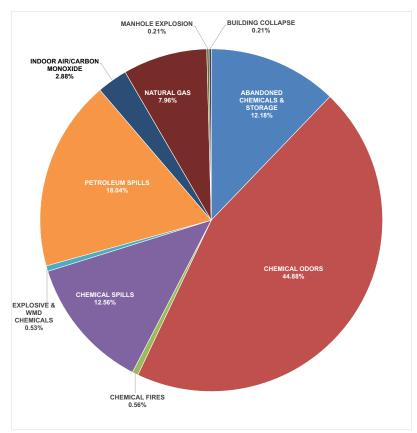
With approximately 2,850 response incidents per year and counting, 347 (12%) of these incidents involve abandoned chemicals. Under routine circumstances, these substances are removed and transported by certified environmental contractors.

In certain cases however, where the quantity and volume of the abandoned substance meets the threshold standards within the plan, DERTA puts their hazardous waste management skills to use by performing the removal and transportation of the abandoned hazardous substance. The substance is overpacked by DERTA and safely transported to a secure location where it can be stored and bid out in a relatively safe and timely manner. This, in turn, avoids the lingering effects of pickups during off-hour late nights, weekends, and holidays, which are exorbitant cost contributing factors. The plan also considerably reduces the dependency of overnight (third party) security personnel and, most importantly, expedites the removal of hazardous substances from the streets to preserve a fixture of public health and safety.

In a typical abandoned chemical response scenario, there are three contributing factors that determine whether or not the hazardous substance removal will be undertaken by an environmental contractor. These include sampling, characterization, and identification of the abandoned material on-site through a combination of instrumentation readings and wet chemistry analyses by DERTA responders. If the material is deemed to be a petroleum-based product, the New York State Department of Environmental Conservation is notified for the removal. If the material is deemed to exhibit non-hazardous properties, the Department of Sanitation is notified for the removal. If the material is deemed to exhibit hazardous properties and characteristics, the removal, mitigation, and transport of the material will be the sole responsibility of DERTA, provided that it does not exceed the allowable storage quantities. Once the material is contained and secure. DERTA determines the strategies involved in its removal. With the cost reduction mitigation initiative as an option, DERTA continues to raise the bar in efficiency and maximizes the safety and health of New York City.

# **Hazardous Materials Responses by Incident Type**

DERTA responded to 2,850 incidents of hazardous material releases in Fiscal Year 2021. Of these incidents, 45% were responses to reports of chemical odors; 18% were petroleum spills; 12% were abandoned chemicals; 13% were responses to chemical spills and 8% were responses to natural gas leaks (see graph and table below).



### Hazardous Materials Responses in Fiscal Year 2021 (July '20- June '21)

	FISCAL YEAR 2019												
CATEGORY	JUL '20	AUG '20	SEP '20	OCT '20	NOV '20	DEC '20	JAN '21	FEB '21	MAR '21	APR '21	May '21	JUN '21	TOTAL
ABANDONED CHEMICALS & STORAGE	23	27	33	27	23	25	22	28	34	38	35	32	347
CHEMICAL ODORS	101	110	130	113	136	69	121	109	68	107	91	124	1,279
CHEMICAL FIRES	3	3	0	0	0	3	0	0	1	2	1	3	16
CHEMICAL SPILLS	33	31	38	26	30	22	28	14	30	28	28	50	358
EXPLOSIVE & WMD CHEMICALS	4	0	0	0	1	0	0	0	9	0	0	1	15
PETROLEUM SPILLS	69	46	48	45	28	26	26	33	52	45	52	44	514
PCB RELATED/TRANSFORMERS	0	0	0	0	0	0	0	0	0	0	0	0	0
INDOOR AIR/CARBON MONOXIDE	8	3	3	4	5	15	3	29	5	1	2	4	82
SPECIAL INVESTIGATIONS	0	0	0	0	0	0	0	0	0	0	0	0	0
ASBESTOS	0	0	0	0	0	0	0	0	0	0	0	0	0
NATURAL GAS	28	22	15	17	15	13	13	32	27	20	12	13	227
MANHOLE EXPLOSION		0	1	0	0	2	0	0	0	3	0	0	6
WATERMAIN BREAK	0		0	0	0	0	0	0	0	0	0	0	0
BUILDING COLLAPSE	2	0	0	2	0	0	0	0	1	1	0	0	6
TOTAL	271	242	268	234	238	175	213	245	227	245	221	271	2,850

## **TOXIC CHEMICAL RELEASES**

In accordance with §313 of Title III of the Federal Superfund Amendments and Reauthorization Act (SARA), companies and facilities within New York City must file their Toxic Release Inventory (TRI) data with the New York State Department of Environmental Conservation. The most current TRI data available is for reporting year 2020.

The United States Environmental Protection Agency (EPA) receives information on chemical emission reports submitted by facilities under the federal SARA Title III law. SARA Title III requires the reporting of annual releases of toxic chemicals to the air, water and land. Section 313 of that law mandates annual release reporting for more than 650 chemicals. These reports are due to the New York State Department of Environmental Conservation no later than July 1 of each year and cover activities for the previous calendar year.

TRI data presented in this section refer to 23 New York City facilities that have reported their releases to EPA, and only address air emissions that account for the majority of releases.

Facilities meeting the following criteria are required to submit TRI data:

- North American Industry Classification System code ranges from sections 31 through 33. The NAICS code ranges refer to facilities in the manufacturing and industrial sections. Starting in 1998, power-generating facilities were also required to report
- Ten or more full-time employees
- Manufacture or process 25,000 pounds per year or otherwise use 10,000 pounds of a listed toxic chemical during the calendar year.

The top five toxic chemicals released in New York City by descending order are ammonia, toluene, xylene (mixed isomers) 1,2,4-trimethylbenzene and n-hexane. These substances represent more than 97% of the total reported releases by weight. Ammonia alone represents 95% of the total reported released.

These releases were mostly from facilities in the following industrial sectors: electric services (95.48%), petroleum bulk stations and terminals (4.36%), other chemical and allied products (0.06%), nonferrous metal (except aluminum) smelting and refining (0.05%), paint and coating manufacturing (0.02%).

Releases from facilities in the electric services industry accounted for all the ammonia emissions, Paint and coating manufacturing and petroleum bulk stations and terminals accounted for all the toluene releases. Electric services industry and petroleum bulk stations and terminals accounted for all n-hexane releases.

In analyzing the TRI release data in air, it is important to understand that the data does not represent the total value of toxic air emissions from the 23 reporting facilities alone in New York City. Under the minimum criteria required for reporting, there are many other types of facilities in the city that do not meet the requirements under SARA Title III, §313, but when their emissions are cumulatively added, they are a significant source and contributing factor in toxic air emissions. For example, dry cleaners, an industry that is not factored into the TRI data, represents a significant source for toxic air emissions. There are currently 701 dry-cleaning facilities operating in the CFID that utilize a hazardous substance commonly referred to as PERC (chemical name tetrachloroethylene or perchloroethylene); although PERC is not a chemical listed in the EHS list, it is still considered to be a probable carcinogen. Due to the relatively small operational size of a typical dry cleaning facility (less than 10 employees,) the toxic emissions generated by PERC by each dry cleaning facility tends to fall way below the threshold for TRI data reporting. As a result, dry cleaners are generally exempt from filing TRI data, and PERC, therefore, is generally unaccounted for in the releases.

## Year 2020 Toxic Release Inventory Data In New York City By Community Board

Based on Year 2020 Section 313 data submitted to the State Emergency Response Commission

Cb	Chemical Name	Release to Air (Pounds Per Year)
B01		
	BENZO(G,H,I)PERYLENE	0.0001200
	POLYCYCLIC AROMATIC COMPOUNDS	0.0008400
	1,2,4-TRIMETHYLBENZENE	340.0000000
	Summary For Community Board B01 (3 detail records)	
B06		
	LEAD	3.0802000
	Summary For Community Board B06 (1 detail record)	
Total for B	ronx (4 details record)	343.0811600
K01		
	BENZENE	196.1100000
	ETHYLBENZENE	21.8700000
	POLYCYCLIC AROMATIC COMPOUNDS	0.1000000
	TOLUENE	283.2700000
	XYLENE (MIXED ISOMERS)	114.2700000
	N-HEXANE	348.6400000
	1,2,4-TRIMETHYLBENZENE	158.1600000
	LEAD	0.7699400
	Summary For Community Board K01 (8 details records)	
K02		
	AMMONIA	24,866.0000000
	Summary For Community Board K02 (1 detail record)	,,
K05		
	MANGANESE	2.0000000
	NICKEL	1.0000000
	COPPER	55.0000000
	LEAD and LEAD COMPOUNDS	35.0600000
	DIISOCYANATES	3.0050000
	Summary For Community Board K05 (5 detail records)	
BK06	, , , , , , , , , , , , , , , , , , , ,	
	LEAD	21.3394000
	Summary For Community Board K06 (1 detail record)	21.0001000
BK07	Summary For Community Board Roo (Fuertain record)	
DICO	1,2,4-TRIMETHYLBENZENE	11.7000000
	N-HEXANE	0.1000000
	LEAD	0.0610500
	Summary For Community Board K07 (3 detail records)	0.0010300
BK12	Summary For Community Board Ro7 (S detail records)	
שתוצ	LEAD	1.6055000
	Summary For Community Board K12 (1 detail record)	1.0055000
BK15	Summary For Community Board KTZ (1 detail record)	
מואם	LEAD	0.0200000
	Summary For Community Board K15 (1 detail record)	0.0200000
	Summary For Community Board KTS (Fueldiffection)	
Total for B	rooklyn (20 detail records)	26,120.0808900
TOTAL TOLD	TOOKIYIT (20 detail records)	20,120.0006900

# Year 2020 Toxic Release Inventory Data (Continued)

MN06		
	AMMONIA	60,620
	POLYCYCLIC AROMATIC COMPOUNDS	1.15
	BENZO(G,H,I)PERYLENE	0.01
	Summary For Community Board M06 (3 detail records)	
M12		
	NITRIC ACID	5.00000
	Summary For Community Board M12 (1 detail record)	
Total For N	Manhattan (4 details records)	60,626.160000
Q01		
	AMMONIA	68,791.8000000
	1,2,4-TRIMETHYLBENZENE	134.9800000
	N-HEXANE	45.2000000
	TOLUENE	1,243.5200000
	XYLENE (MIXED ISOMERS)	462.4600000
	ETHYLBENZENE	52.9400000
	NAPHTHALENE	125.1400000
	BENZENE	38.8900000
	BENZO(G,H,I)PERYLENE	0.0097389
	POLYCYCLIC AROMATIC COMPOUNDS	152.7983600
	Summary For Community Board Q01 (10 detail records)	
QN02		
	LEAD	32.8624000
	Summary For Community Board Q02 (1 detail record)	
Q07		
	NAPHTHALENE	3.4500000
	LEAD	2.3802000
	BENZO(G,H,I)PERYLENE	0.0001000
	POLYCYCLIC AROMATIC COMPOUNDS	0.0500000
	Summary For Community Board Q07 (4 detail records)	
Q13		
	ETHYLBENZENE	27.0000000
	NAPHTHALENE	92.0000000
	Summary For Community Board Q13 (2 detail records)	
Q14		
	AMMONIA	8,340.0000000
	Summary For Community Board Q14 (1 detail record)	
Total for Q	ueens (18 details records)	79,545.4807989

# **ADMINISTRATIVE INFORMATION**

		Response		Emergency pers	sonnel		
Agency	Division/Program	Time (min)	No.	Title	Salary	Subtotal	Totals
			1	Director	\$164,288.00	\$164,288.00	
			1	Deputy Director	\$133,052.00	\$133,052.00	
DEP	Hazardous Materials	5 - 10	5	WMD / Sr. HazMat Specialists	\$107,358.00	\$536,790.00	
DEP	Emergency Response	5 - 10	14	WMD / HazMat Specialists	\$75,577.00	\$1,058,078.00	
			1	Special Officer	\$55,853.00	\$55,853.00	
			1	Supervisor Electrician	\$119,665.00	\$119,665.00	\$2,067,726.00
			1	Assistant Chief	\$240,511.00	\$240,511.00	
			1	Deputy Chief	\$232,917.00	\$232,917.00	
			5	Captains	\$201,410.00	\$1,007,050.00	
	Emergency Service Unit		15	Lieutenants	\$159,698.00	\$2,395,470.00	
			38	Sergeants	\$128,083.00	\$4,867,154.00	
			213	Detectives	\$113,049.00	\$24,079,437.00	
NYPD		30	165	Police Officers	\$103,026.00	\$16,999,290.00	\$49,821,829.00
	Highway District Motor		1	Sergeant	\$128,083.00	\$128,083.00	
	Carrier Safety Unit		7	Police Officers	\$103,026.00	\$721,182.00	\$849,265.00
			23	Lieutenants	\$159,698.00	\$3,673,054.00	
	COBRA Trained UMOS		61	Sergeant	\$128,083.00	\$7,813,063.00	
		GODNA ITAIIIEU UIVIOS		42	Detectives	\$113,049.00	\$4,748,058.00
			437	Police Officers	\$103,026.00	\$45,022,362.00	\$61,256,537.00
			1	Assistant Chief	\$200,000.00	\$200,000.00	
			3	Deputy Assistant Chief	\$198,000.00	\$594,000.00	
			8	Deputy Chief	\$196,000.00	\$1,568,000.00	
	FIRE		60	Battalion Chief	\$178,000.00	\$10,680,000.00	
EDAN(++		<b>5</b> 40	190	Captains	\$137,700.00	\$26,163,000.00	
FDNY **		5 - 10	460	Lieutenants	\$121,800.00	\$56,028,000.00	
			4500	Firefighters	\$91,000.00	\$409,500,000.00	
			50	Officers	\$65,000.00	\$3,250,000.00	
	Medical		190	Paramedic	\$57,000.00	\$10,830,000.00	
			270	EMT	\$40,000.00	\$10,800,000.00	\$529,613,000.00
			5	City Research Scientist	\$93,694.60	\$468,473.00	,
	Office of Environmental		1	Scientist (Radiation Response)	\$94,526.00	\$94,526.00	
DOHMH	Investigations; Office of	30-45	3	Assoc. Public Health Sanitarian	\$97,898.00	\$293,694.00	
	Radiological Health		2	Health Services Manager	\$111,395.50	\$222,791.00	
			7	Public Health Sanitarian	\$73,399.00	\$513,793.00	\$1,593,277.00
			1	Environmental Police Deputy Chief	\$154,517.02	\$154,517.02	
DSNY	Environmental Police Unit	10 - 45	1	Environmental Police Lieutenant	\$112,111.44	\$112,111.44	
	Offit		1	City Research Scientist	\$90,000.00	\$90,000.00	<b>#004.000.40</b>
	04545		6	Environmental Police Officers	\$84,663.00	\$507,978.00	\$864,606.46
0EM **	Office of Emergency Management	32	17	Responders	\$96,154.00	\$2,211,542.00	\$2,211,542.00
Budgets w	vere submitted by indivi	3			Total:	\$648,277,782.46	

 $<sup>\</sup>ensuremath{^{**}}$  FDNY and 0EM values are based on fiscal year 2020.

## ADMINISTRATIVE INFORMATION

#### **New York City Department of Environmental Protection**

Vincent Sapienza, P.E., Commissioner

#### **Bureau of Police and Security**

John D. Cosgrove, Deputy Commissioner

Peter Fusco, Assistant Commissioner

#### **Division of Emergency Response and Technical Assessment**

Harry Mayer REP, Director

Joanne Nurse, Deputy Director

### **ACKNOWLEDGEMENTS**

The New York City Department of Environmental Protection would like to thank the members of the Hazardous Substance Advisory Board for their critical evaluation and suggestions on implementing the New York City Community Right-to-Know Law.

DEP also would like to thank the following:

- All emergency response personnel for their continued efforts to protect the environment and the health and safety of New York City.
- Agency coordinators who have provided information on emergency response included in this report:
  - Division of Emergency Response and Technical Assessment,
  - New York City Police Department
  - New York City Fire Department,
  - New York City Department of Health & Mental Hygiene,
  - New York City Department of Sanitation,
  - New York City Office of Emergency Management, and
  - New York State Emergency Response Commission.
- New York City-based facilities in compliance with the Right-To-Know law for the reporting and submission of their chemical inventory data, which allows DEP to compile the Citywide Facility Inventory Database.
- All concerned individuals who report unsafe acts, storage or releases that involve the spread of hazardous substances into our environment.



nyc.gov/dep