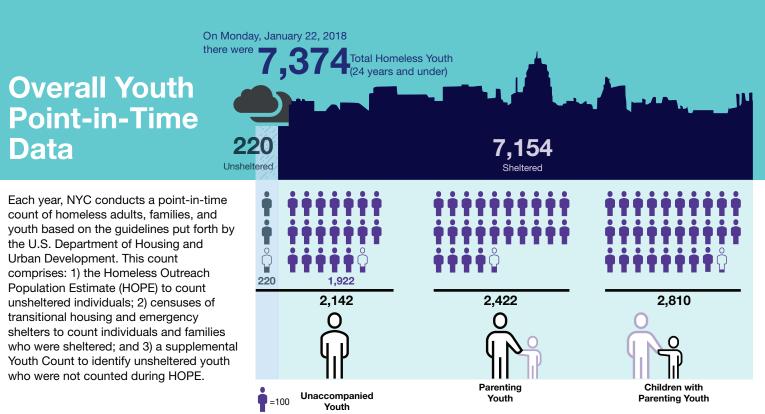
New York City Youth Count 2018

Estimating and Understanding Characteristics


of Homeless and Unstably Housed Youth





Youth Count Data

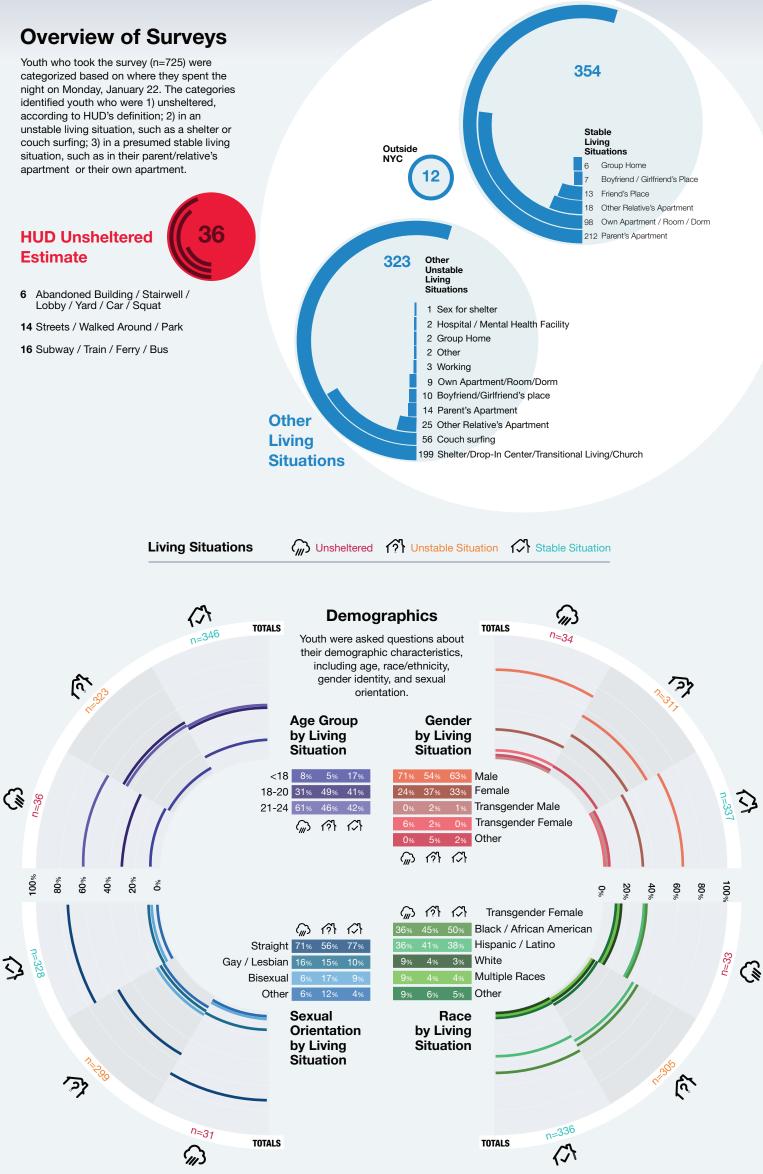
Of the 220 unsheltered youth, 36 were identified in the Youth Count. The Youth Count took place from Tuesday 1/23 to Friday 1/26. Youth were asked where they spent the night on Monday 1/22 (the same date as HOPE and the shelter census). Program staff at the participating programs, which included drop-in centers, outreach teams and community centers, asked every client age 24 and under to complete a short survey to better understand and estimate homeless and unstably housed youth.



identified youth who were 1) unsheltered,

Estimate

- Lobby / Yard / Car / Squat



Living Situation Categories

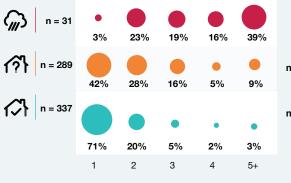
The Youth Count survey asked questions about where youth had spent the night over the past month in an effort to understand the transience of their homelessness. Youth were asked how many places they had spent the night over the past month, what types of places they had stayed and how long they had been without a permanent place to stay.

Places Stayed Over Past Month vs Monday, Jan 22

Example:

Of the youth who were unsheltered on the night of Monday, January 22, 64% of them also stayed in an unstable

Number of Places Stayed in Past Month

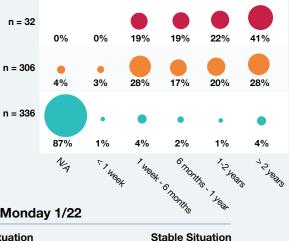


Unsheltered

 ζ_{\parallel}

n=36

Length of Time without Permanent Place to Stay





1?}

n=323



121 n=354



Note: total numbers for some questions are lower than the total number of surveys due to nonresponse and missing data.

© Copyright 2018 Center for Innovation through Data Intelligence