The City of New York Preliminary Budget Fiscal Year 2021

Bill de Blasio, Mayor

Office of Management and Budget Melanie Hartzog, Director

Financial Plan Summary



This Year: A New Reality

- In years past we have warned about State budget risks
- This year: State has \$6 billion budget gap biggest this Administration has ever seen
 - State Medicaid deficit is \$4 billion
- Could mean significant cuts to localities
- In NYC, Health + Hospitals would bear the brunt of these cuts
 - Must protect NYC's most vulnerable
 - Must look to cost savings and reforms before cuts

Threatening Years of Progress

- New Yorkers see an improved Health + Hospitals
 - Appointment wait time is down
 - More patients now have a primary care doctor
 - The system has helped thousands more New Yorkers secure health insurance
 - Expanded access to expert medical care
- Health + Hospitals has achieved ambitious financial goals
 - Closed over \$1 billion of the budget gap
 - Meeting Transformation Plan revenue and expense targets
 - Reduced non-frontline headcount
 - Collection and billing have improved

Lives Changed by Health + Hospitals

- New Yorkers rely on Health + Hospitals:
 - Pediatric care
 - Mammogram screening
 - Long-term psychiatric treatment
- We will fight cuts that threaten the health and safety of New Yorkers
- Reforms and savings are the critical solutions; not cuts
 - Prepared to work with State on changes to their Medicaid program

Demands From MTA

- MTA demands more from our taxpayers without addressing root cause of the problem
 - \$3 billion to the MTA capital plan
 - \$100 million more annually for Access-A-Ride
- New York City government, residents, visitors, and workforce already contribute nearly 70% of the MTA's annual resources





Budget Growth Since June 2019

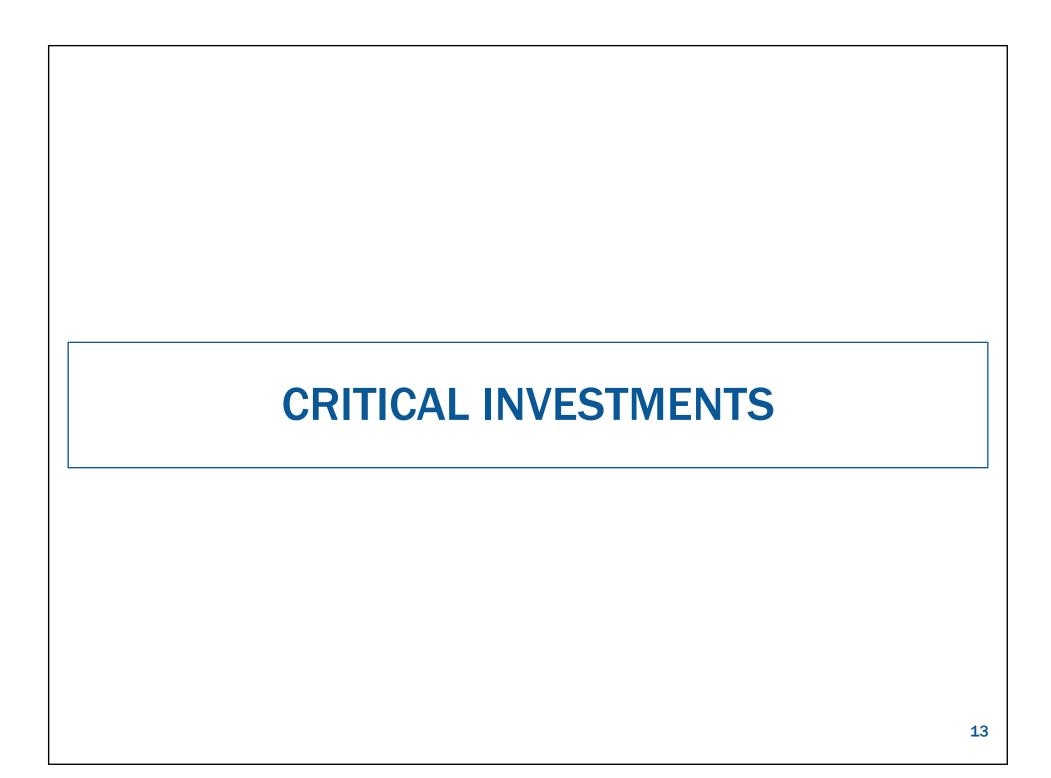
- Budget growth since June is primarily related to:
 - Labor settlements and benefits = \$1.6 billion
 - Account for nearly 2/3 of budget growth
 - 80% of our workforce is under contract
 - Education mandates = \$256 million
 - Special education
 - · Charter school costs
 - Debt service = \$270 million
 - Criminal Justice mandates = \$175 million
 - Discovery and Bail reform
 - 1,000 headcount across multiple agencies
- These are ongoing needs we must fund
- New investments are offset by savings

Savings

- \$714 million in savings across FY20 and FY21 in the Preliminary Budget
 - Total of almost \$1.2 billion of savings in FY20 and FY21 since June
- This is in addition to health care savings of \$1.6 billion in FY20 and \$1.9 billion in FY21 and every year after

Reserves

- \$1.25 billion a year over four years
 - -General Reserve: \$1.0 billion
 - -Capital Stabilization Reserve: \$250 million
- \$4.68 billion in the Retiree Health Benefits Trust Fund



Public Safety

Vision Zero

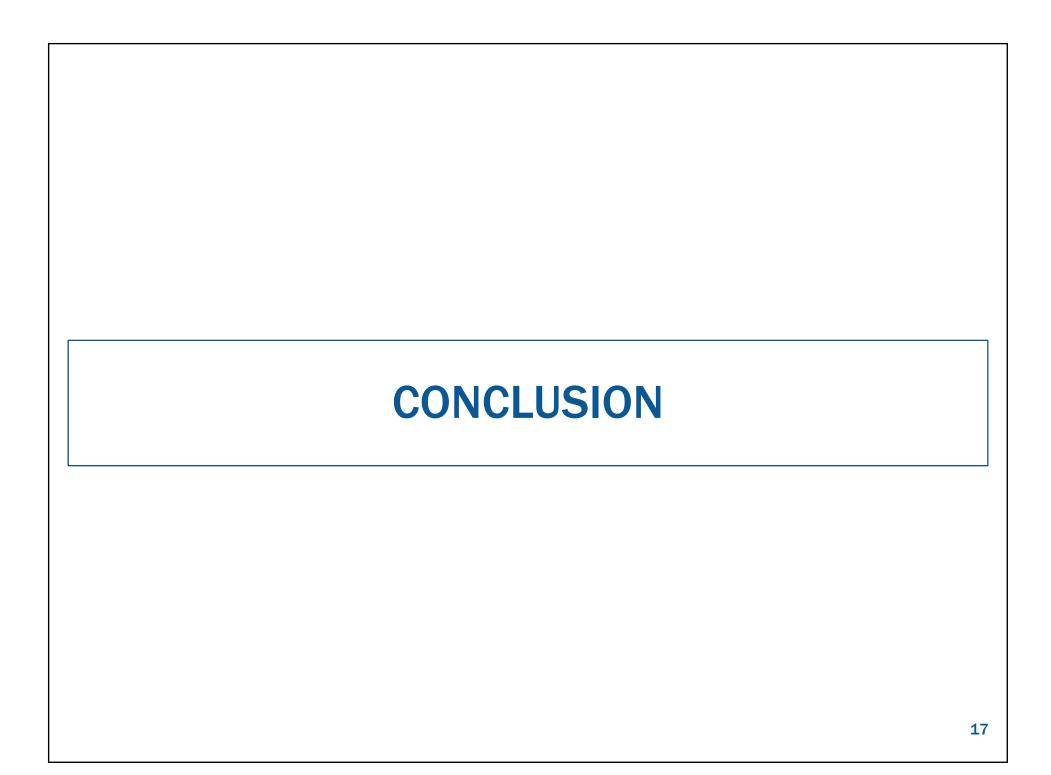
 Adding \$98 million in capital funds to improve street safety for 4th Avenue in Brooklyn

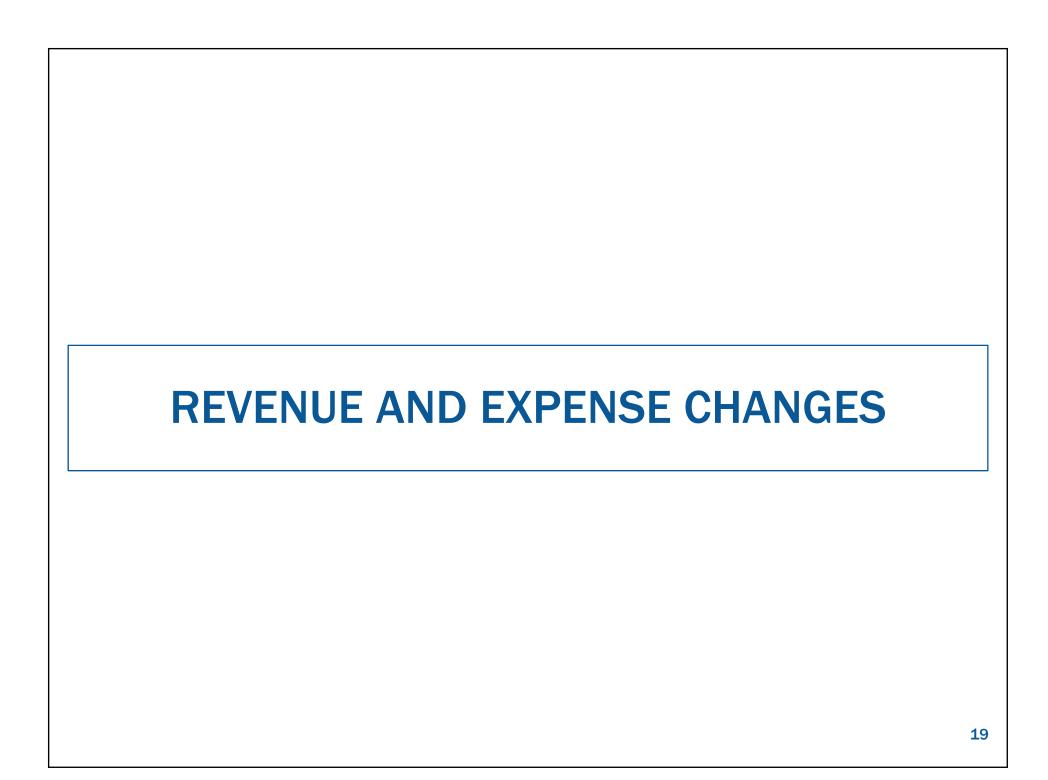
Wages and benefits for our uniform workforce

- Recently announced establishment of a uniformed bargaining pattern
- Almost 80% of the City workforce is now under contract
- \$147 million over Fiscal Years 2020-21

Resiliency

- Significant progress in 2019 includes:
 - Lower Manhattan Coastal Resiliency
 - East Side Coastal Resiliency
 - Staten Island Levee Project
- Rockaway Beach Resiliency Improvements
 - Part of U.S. Army Corps of Engineers larger \$590 million beach and bayside resiliency project
 - Reconstruction of beach pathways and removal of aged jetties
 - Additional \$33 million in capital over Fiscal Years 2020-21





January 2020 Financial Plan

Gap to be Closed - January 2020 Financial Plan	\$	\$	(\$2,433)	(\$2,686)	(\$2,659		
FY 2020 Prepayment of FY 2021 Expenses	(2,174)	2,174					
Gap to be Closed Before Prepayments	\$2,174	(\$2,174)	(\$2,433)	(\$2,686)	(\$2,659		
Total Expense Changes	(\$1,649)	(\$189)	(\$79)	\$32	\$112		
Re-estimate of Prior Years' Expenses and Receivables	(400)						
Capital Stabilization Reserve	(250)						
General Reserve (FY20 from \$1.15B to \$300M)	(850)						
Pensions	(134)	(174)	(116)	(117)	(117		
Citywide Savings Program	(456)	(258)	(183)	(203)	(235		
Agency Expense Changes	\$441	\$243	\$220	\$352	\$464		
Expense Changes:							
Total Revenue Changes	\$525	\$652	\$439	\$543	\$730		
Non-Tax Revenues	76	59	52	52	52		
Revenue Changes: Tax Revenues	\$449	\$593	\$387	\$491	\$684		
Gap to be Closed - November 2019 Financial Plan	\$	(\$3,015)	(\$2,951)	(\$3,197)	(\$3,283		
	FY 2020	City F FY 2021	unds (\$ in Mil FY 2022	•	FY 2024		

Five Year Financial Plan Revenue and Expenditures City Funds

Gap To Be Closed	\$	\$	(\$2,433)	(\$2,686)	(\$2,659)
Total Expenditures	\$69,869	\$70,833	\$75,268	\$77,535	\$79,214
General Reserve	300	1,000	1,000	1,000	1,000
Capital Stabilization Reserve		250	250	250	250
FY 2020 Budget Stabilization ²	2,723	(2,723)			
FY 2019 Budget Stabilization and Discretionary Transfers ¹	(4,221)				
Debt Service ^{1,2}	6,761	7,277	7,939	8,692	9,166
Other Than Personal Service ¹	24,744	24,077	24,336	24,473	24,651
Personal Service	\$39,562	\$40,952	\$41,743	\$43,120	\$44,147
EXPENDITURES					
Total City Funds	\$69,869	\$70,833	\$72,835	\$74,849	\$76,555
Disallowances Against Categorical Grants	(15)	(15)	(15)	(15)	(15)
Less: Intra-City Revenue	(2,126)	(1,852)	(1,844)	(1,842)	(1,842)
Unrestricted Intergovernmental Aid	111				
Miscellaneous Revenues	7,547	7,086	7,079	7,096	7,097
Subtotal: Taxes	\$64,352	\$65,614	\$67,615	\$69,610	\$71,315
Tax Audit Revenue	999	921	721	721	721
Other Taxes	33,681	33,678	34,623	35,638	36,636
Taxes General Property Tax	\$29,672	\$31,015	\$32,271	\$33,251	\$33,958
REVENUES	FY 2020	FY 2021	FY 2022	FY 2023	FY 2024
			(\$ in Millions)		

¹ Fiscal Year 2019 Budget Stabilization and Discretionary Transfers totals \$4.221 billion, including GO of \$1.702 billion, TFA-FTS of \$2.319 billion and subsidies of \$200 million.

² Fiscal Year 2020 Budget Stabilization totals \$2.723 billion, including GO of \$173 million and TFA-FTS of \$2.550 billion.

Five Year Financial Plan Revenue and Expenditures All Funds

			(\$ in Millions)		
REVENUES	FY 2020	FY 2021	FY 2022	FY 2023	FY 2024
Taxes		***	***	400	
General Property Tax	\$29,672	\$31,015	\$32,271	\$33,251	\$33,958
Other Taxes	33,681	33,678	34,623	35,638	36,636
Tax Audit Revenue	999	921	721	721	721
Subtotal: Taxes	\$64,352	\$65,614	\$67,615	\$69,610	\$71,315
Miscellaneous Revenues	7,547	7,086	7,079	7,096	7,097
Unrestricted Intergovernmental Aid	111				
Less: Intra-City Revenue	(2,126)	(1,852)	(1,844)	(1,842)	(1,842)
Disallowances Against Categorical Grants	(15)	(15)	(15)	(15)	(15)
Subtotal: City Funds	\$69,869	\$70,833	\$72,835	\$74,849	\$76,555
Other Categorical Grants	1,006	874	864	863	861
Inter-Fund Revenues	719	676	676	676	676
Federal Categorical Grants	8,158	7,113	7,010	6,976	6,971
State Categorical Grants	15,674	15,803	16,263	16,720	16,769
Total Revenues	\$95,426	\$95,299	\$97,648	\$100,084	\$101,832
EXPENDITURES					
Personal Service					
Salaries and Wages	\$30,112	\$30,943	\$30,821	\$31,728	\$32,291
Pensions	9,832	9,939	10,422	10,458	10,112
Fringe Benefits	11,362	11,802	12,607	13,416	14,227
Subtotal: Personal Service	\$51,306	\$52,684	\$53,850	\$55,602	\$56,630
Other Than Personal Service					
Medical Assistance	\$5,915	\$5,915	\$5,915	\$5,915	\$5,915
Public Assistance	1,641	1,651	1,651	1,650	1,650
All Other ¹	32,904	30,874	31,101	31,289	31,522
Subtotal: Other Than Personal Service	\$40,460	\$38,440	\$38,667	\$38,854	\$39,087
Debt Service 1,2	6,984	7,500	8,158	8,906	9,366
FY 2019 Budget Stabilization and Discretionary Transfers ¹	(4,221)				
FY 2020 Budget Stabilization ²	2,723	(2,723)			
Capital Stabilization Reserve		250	250	250	250
General Reserve	300	1,000	1,000	1,000	1,000
Less: Intra-City Expenses	(2,126)	(1,852)	(1,844)	(1,842)	(1,842)
Total Expenditures	\$95,426	\$95,299	\$100,081	\$102,770	\$104,491
Gap To Be Closed	\$	\$	(\$2,433)	(\$2,686)	(\$2,659)

¹ Fiscal Year 2019 Budget Stabilization and Discretionary Transfers totals \$4.221 billion, including GO of \$1.702 billion, TFA-FTS of \$2.319 billion and subsidies of \$200 million.

² Fiscal Year 2020 Budget Stabilization totals \$2.723 billion, including GO of \$173 million and TFA-FTS of \$2.550 billion.