CHS Access Report: CY2020 Quarter 1

Version: 4/23/20

CHS Access Report: CY2020 Quarter 1

Version: 4/23/20



### Correctional Health Services

#### I. Table of Contents

#### Contents

I.	Table of Contents	2
II.	Data Dictionary	4
III.	Summary Data	5
IV.	AMKC	6
٧.	EMTC	7
VI.	GRVC	٠ ک
VII.	HOJC	<u>c</u>
1/111	MDC	10
VIII.	WIDC	10
IX.	NIC	11
Χ	OBCC	12
XI.	RMSC	13
XII.	RNDC	14
XIII.	VCBC	15
XIV.	WF	16

#### II. Data Dictionary

1	CHS Intakes (New Jail Admissions)	Definition
1.1	Completed CHS Intakes	Number of new jail admission intake encounters completed by CHS providers
1.2	Average time to completion once known to CHS (hours)	Number of hours between check-in by DOC and check-out by CHS for completed intake encounters (1.1)

2	Referrals made to mental health service	Definition
2.1	Referrals made to mental health service	All book and cases with an initial referral to mental health in reporting month. Facility-specific reports reference the housing facility at the time of
2.1	Referrals made to mental health service	the mental health referral was made.
2.2	Referrals seen within 12 hours	For all book and cases where an initial referral to mental health occurs in reporting month (2.1), total number of book and cases who had a mental
2.2		health intake or psychiatric assessment where encounter date was <=72 hours from referral date.
2.3	Percent seen within 72 hours	2.2 divided by 2.1

	Scheduled services by discipline with outcomes	Definition
		-Shows direct, scheduled service encounters, total overall and by discipline, and disaggregates by outcome category recorded (N, %). Excludes encounters scheduled for discharged patients.
3		-Specialty Clinic-On-Island encounters are for the following specialties: Audiology, Cardiology, Dermatology, Dialysis, ENT, Gynecology, Hand Specialist, ID Specialist, Nephrology, Neurology, Optometry, Orthopedic, Podiatry, Post Partum, Pre-Natal, Rehab Physical Therapy, Reproduction, Surgery
		-Specialty Clinic-Off-Island encounters are for the following specialties: Audiology, Breast, Cardiology, Cardiovascular, Chest, Dermatology,
		Endocrinology, ENT, Gastroenterology, General Surgery, Gynecology, Hand, Hematology, ID/Virology, Neurosurgery, Oncology, Ophthalmology, Oral
		Surgery, Orthopedic, Pain Management, Plastic Surgery, Podiatry, Renal, Rheumatology, Trauma, Urology, Vascular

4	Outcome Metrics	Definition
4.1	Percent completed	Sum of scheduled service outcomes "Seen" and "Refused & Verified" divided by "Total Scheduled Services"

5 (	Unscheduled Services	Definition
5.1	Sick call completed	Number of sick call encounters completed by CHS

#### III. Summary Data

1	CHS Intakes (New Jail Admission)	n
	Completed CHS Intakes	1726
1.2	Average time to completion once known to CHS (hours)	5.2

2	Referrals made to mental health services from Intake	n
2.	Referrals made to mental health services from Intake	364
2.	Referrals seen within 72 hours	301
2.	% seen within 72 hours	83%

	Scheduled Services	Me	dical	Nur	sing	Mental	Health	Reentry	Services	Denta Sur	l/Oral gery	Specialty Isla	Clinic - On and	Specialt Off Is	y Clinic - sland	Substar	nce Use	Tot	tal
	Service Outcomes	N	%	N	%	N	%	N	%	N	%	N	%	N	%	N	%	N	%
	Seen	2496	58%	16750	75%	9750	73%	3255	76%	1276	49%	1302	47%	240	38%	1426	98%	36495	70%
3	Refused & Verified	839	19%	1255	6%	253	2%	169	4%	363	14%	500	18%	171	27%	1	0%	3551	7%
	Not Produced	903	21%	4399	20%	3082	23%	830	19%	971	37%	969	35%	209	33%	21	1%	11384	22%
	Rescheduled by CHS	67	2%	17	0%	222	2%	9	0%	2	0%	23	1%	7	1%	5	0%	352	1%
	Rescheduled by Hospital	N/A	N/A	N/A	N/A	N/A	N/A	N/A	N/A	N/A	N/A	N/A	N/A	9	1%	N/A	N/A	9	0%
	Total Scheduled Services	4305	100%	22421	100%	13307	100%	4263	100%	2612	100%	2794	100%	636	100%	1453	100%	51791	100%

4	Outcome Metrics	Medical	Nursing	Mental Health	Reentry Services	Dental/Oral Surgery	Specialty Clinic - On Island	Specialty Clinic - Off Island	Substance Use	Total
4.	1 Percent completed	77%	80%	75%	80%	63%	64%	65%	98%	77%

5	Unscheduled Services	N
5.1	Sick Call Completed	7816

#### IV. AMKC

1	CHS Intakes (New Jail Admission)	n
1.1	Completed CHS Intakes	421
1.2	Average time to completion once known to CHS (hours)	5.9

	,	Referrals made to mental health services from Intake	n
	2.1	Referrals made to mental health services from Intake	142
	2.2	Referrals seen within 72 hours	122
-	2.3	% seen within 72 hours	86%

	Scheduled Services	Me	Medical		Nursing		Mental Health		Reentry Services		Dental/Oral Surgery		Specialty Clinic - On Island		Specialty Clinic - Off Island		nce Use	Total	
	Service Outcomes	N	%	N	%	N	%	N	%	N	%	N	%	N	%	N	%	N	%
	Seen	390	60%	3432	73%	3058	75%	1210	70%	259	37%	194	39%	50	32%	1020	98%	9613	71%
3	Refused & Verified	106	16%	319	7%	60	1%	41	2%	128	18%	86	17%	36	23%	1	0%	777	6%
	Not Produced	148	23%	923	20%	898	22%	471	27%	316	45%	214	43%	68	44%	18	2%	3056	23%
	Rescheduled by CHS	3	0%	1	0%	79	2%	0	0%	0	0%	0	0%	1	1%	0	0%	84	1%
	Rescheduled by Hospital	N/A	N/A	N/A	N/A	N/A	N/A	N/A	N/A	N/A	N/A	N/A	N/A	1	1%	N/A	N/A	1	0%
	Total Scheduled Services	647	100%	4675	100%	4095	100%	1722	100%	703	100%	494	100%	156	100%	1039	100%	13531	100%

4	4 Outcome Metrics	Medical	Nursing	Mental Health	Reentry Services	Dental/Oral Surgery	Specialty Clinic - On Island	Specialty Clinic - Off Island	Substance Use	Total
4.	.1 Percent completed	77%	80%	76%	73%	55%	57%	55%	98%	77%

5	Unscheduled Services	N
5.1	Sick Call Completed	1908

#### V. EMTC

1	CHS Intakes (New Jail Admission)	n
	Completed CHS Intakes	89
1.2	Average time to completion once known to CHS (hours)	2.0

	2	Referrals made to mental health services from Intake	n
	7 1	Referrals made to mental health services from Intake	7
-	2.2	Referrals seen within 72 hours	7
	2.3	% seen within 72 hours	100%

Scheduled Services	Me	Medical		Nursing		Mental Health		Reentry Services		Dental/Oral Surgery		Specialty Clinic - On Island		Specialty Clinic - Off Island		Substance Use		Total	
Service Outcomes	N	%	N	%	N	%	N	%	N	%	N	%	N	%	N	%	N	%	
Seen	183	70%	888	92%	492	82%	369	89%	117	59%	109	70%	15	52%	101	99%	2274	83%	
Refused & Verified	50	19%	27	3%	12	2%	8	2%	26	13%	27	17%	11	38%	0	0%	161	6%	
Not Produced	28	11%	54	6%	93	16%	37	9%	54	27%	19	12%	1	3%	0	0%	286	10%	
Rescheduled by CHS	1	0%	0	0%	2	0%	0	0%	0	0%	0	0%	2	7%	1	1%	6	0%	
Rescheduled by Hospital	N/A	N/A	N/A	N/A	N/A	N/A	N/A	N/A	N/A	N/A	N/A	N/A	0	0%	N/A	N/A	0	0%	
Total Scheduled Services	262	100%	969	100%	599	100%	414	100%	197	100%	155	100%	29	100%	102	100%	2727	100%	

4	Outcome Metrics	Medical	Nursing	Mental Health	Reentry Services	Dental/Oral Surgery	Specialty Clinic - On Island	Specialty Clinic - Off Island	Substance Use	Total
4.1	Percent completed	89%	94%	84%	91%	73%	88%	90%	99%	89%

5	Unscheduled Services	N
5.1	Sick Call Completed	475

#### VI. GRVC

1	CHS Intakes (New Jail Admission)	n
1.1	Completed CHS Intakes	0
177	Average time to completion once known to CHS (hours)	0.0

2	Referrals made to mental health services from Intake	n								
2.1	Referrals made to mental health services from Intake									
2.2	Referrals seen within 72 hours	0								
2.3	% seen within 72 hours	0%								

	Scheduled Services	Medical		Nursing		Mental Health		Reentry Services		Dental/Oral Surgery		Specialty Clinic - On Island		Specialty Clinic - Off Island		Substance Use		Total	
	Service Outcomes	N	%	N	%	N	%	N	%	N	%	N	%	N	%	N	%	N	%
	Seen	144	25%	817	25%	1178	72%	283	82%	78	29%	65	24%	27	30%	41	98%	2633	41%
3	Refused & Verified	251	44%	235	7%	14	1%	5	1%	30	11%	36	13%	25	28%	0	0%	596	9%
	Not Produced	171	30%	2160	67%	417	26%	56	16%	158	59%	170	63%	37	42%	0	0%	3169	49%
	Rescheduled by CHS	8	1%	8	0%	18	1%	2	1%	0	0%	0	0%	0	0%	1	2%	37	1%
	Rescheduled by Hospital	N/A	N/A	N/A	N/A	N/A	N/A	N/A	N/A	N/A	N/A	N/A	N/A	0	0%	N/A	N/A	0	0%
	Total Scheduled Services	574	100%	3220	100%	1627	100%	346	100%	266	100%	271	100%	89	100%	42	100%	6435	100%

4	4 Outcome Metrics	Medical	Nursing	Mental Health	Reentry Services	Dental/Oral Surgery	Specialty Clinic - On Island	Specialty Clinic - Off Island	Substance Use	Total
4.	.1 Percent completed	69%	33%	73%	83%	41%	37%	58%	98%	50%

5	Unscheduled Services	N
5.1	Sick Call Completed	910

#### VII. HOJC

1	CHS Intakes (New Jail Admission)	n
	Completed CHS Intakes	0
	Average time to completion once known to CHS (hours)	0.0

•	Referrals made to mental health services from Intake	n
2.1	Referrals made to mental health services from Intake	0
2.2	Referrals seen within 72 hours	0
2.3	% seen within 72 hours	0%

	Scheduled Services	Med	dical	Nur	sing	Mental	Health	Reentry	Services		al/Oral gery	Specialty Isla	Clinic - On and	-	y Clinic - sland	Substar	nce Use	Tot	tal
	Service Outcomes	N	%	N	%	N	%	N	%	N	%	N	%	N	%	N	%	N	%
	Seen	47	94%	28	97%	166	95%	93	100%	28	76%	0		0	0%	0		362	93%
3	Refused & Verified	1	2%	0	0%	1	1%	0	0%	7	19%	0		1	25%	0		10	3%
	Not Produced	2	4%	1	3%	6	3%	0	0%	2	5%	0		3	75%	0		14	4%
	Rescheduled by CHS	0	0%	0	0%	2	1%	0	0%	0	0%	0		0	0%	0		2	1%
	Rescheduled by Hospital	N/A	N/A	N/A	N/A	N/A	N/A	N/A	N/A	N/A	N/A	N/A	N/A	0	0%	N/A	N/A	0	0%
	Total Scheduled Services	50	100%	29	100%	175	100%	93	100%	37	100%	0	0%	4	100%	0	0%	388	100%

4	4 Outcome Metrics	Medical	Nursing	Mental Health	Reentry Services	Dental/Oral Surgery	Specialty Clinic - On Island	Specialty Clinic - Off Island	Substance Use	Total
4.	.1 Percent completed	96%	97%	95%	100%	95%		25%		96%

5	Unscheduled Services	N
5.1	Sick Call Completed	52

#### VIII. MDC

1	CHS Intakes (New Jail Admission)	n
	Completed CHS Intakes	637
1.2	Average time to completion once known to	5.5
	CHS (hours)	3.3

	2	Referrals made to mental health services from Intake	n
	2.1	Referrals made to mental health services from Intake	87
Ī	2.2	Referrals seen within 72 hours	50
	2.3	% seen within 72 hours	57%

	Scheduled Services	Me	dical	Nur	sing	Mental	Health	Reentry	Services	Denta Sur	l/Oral gery		Clinic - On and	•	y Clinic - sland	Substa	nce Use	Tot	tal
	Service Outcomes	N	%	N	%	N	%	N	%	N	%	N	%	N	%	N	%	N	%
	Seen	210	58%	1359	62%	695	57%	223	65%	143	48%	79	34%	10	15%	0	0%	2719	58%
3	Refused & Verified	40	11%	193	9%	17	1%	31	9%	7	2%	44	19%	14	22%	0	0%	346	7%
	Not Produced	98	27%	649	29%	476	39%	91	26%	149	50%	109	47%	39	60%	0	0%	1611	34%
	Rescheduled by CHS	16	4%	1	0%	26	2%	0	0%	1	0%	2	1%	0	0%	1	100%	47	1%
	Rescheduled by Hospital	N/A	N/A	N/A	N/A	N/A	N/A	N/A	N/A	N/A	N/A	N/A	N/A	2	3%	N/A	N/A	2	0%
	Total Scheduled Services	364	100%	2202	100%	1214	100%	345	100%	300	100%	234	100%	65	100%	1	100%	4725	100%

4	4 Outcome Metrics	Medical	Nursing	Mental Health	Reentry Services	Dental/Oral Surgery	Specialty Clinic - On Island	Specialty Clinic - Off Island	Substance Use	Total
4.	.1 Percent completed	69%	70%	59%	74%	50%	53%	37%	0%	65%

5	Unscheduled Services	N
5.1	Sick Call Completed	644

#### IX. NIC

1	CHS Intakes (New Jail Admission)	n
	Completed CHS Intakes	0
1.2	Average time to completion once known to CHS (hours)	0.0

2	Referrals made to mental health services from Intake	n
2.1	Referrals made to mental health services from Intake	0
2.2	Referrals seen within 72 hours	0
2.3	% seen within 72 hours	0%

	Scheduled Services	Me	dical	Nur	sing	Mental	l Health	Reentry	Services		al/Oral gery		Clinic - On and	-	y Clinic - sland	Substa	nce Use	To	tal
	Service Outcomes	N	%	N	%	N	%	N	%	N	%	N	%	N	%	N	%	N	%
	Seen	376	66%	5843	95%	404	81%	93	78%	27	30%	270	53%	70	46%	13	93%	7096	88%
3	Refused & Verified	154	27%	236	4%	25	5%	5	4%	38	43%	93	18%	45	30%	0	0%	596	7%
	Not Produced	37	6%	63	1%	66	13%	21	18%	24	27%	127	25%	31	20%	0	0%	369	5%
	Rescheduled by CHS	3	1%	3	0%	5	1%	0	0%	0	0%	19	4%	2	1%	1	7%	33	0%
	Rescheduled by Hospital	N/A	N/A	N/A	N/A	N/A	N/A	N/A	N/A	N/A	N/A	N/A	N/A	4	3%	N/A	N/A	4	0%
	Total Scheduled Services	570	100%	6145	100%	500	100%	119	100%	89	100%	509	100%	152	100%	14	100%	8098	100%

4	4 Outcome Metrics	Medical	Nursing	Mental Health	Reentry Services	Dental/Oral Surgery	Specialty Clinic - On Island	Specialty Clinic - Off Island	Substance Use	Total
4.	.1 Percent completed	93%	99%	86%	82%	73%	71%	76%	93%	95%

5	Unscheduled Services	N
5.1	Sick Call Completed	677

#### X. OBCC

1	CHS Intakes (New Jail Admission)	n
1.1	Completed CHS Intakes	0
1.2	Average time to completion once known to CHS (hours)	0.0

2	Referrals made to mental health services from Intake	n
2.1	Referrals made to mental health services from Intake	0
2.2	Referrals seen within 72 hours	0
2.3	% seen within 72 hours	0%

	Scheduled Services	Med	dical	Nur	sing	Mental	Health	Reentry	Services		ıl/Oral gery	Specialty Isla	Clinic - On and	-	y Clinic - sland	Substa	nce Use	To	tal
	Service Outcomes	N	%	N	%	N	%	N	%	N	%	N	%	N	%	N	%	N	%
	Seen	237	43%	937	81%	1077	68%	233	84%	199	60%	93	42%	34	50%	3	100%	2813	67%
3	Refused & Verified	49	9%	42	4%	32	2%	34	12%	32	10%	67	30%	15	22%	0	0%	271	6%
	Not Produced	239	44%	175	15%	411	26%	12	4%	100	30%	64	29%	15	22%	0	0%	1016	24%
	Rescheduled by CHS	23	4%	0	0%	66	4%	0	0%	0	0%	0	0%	2	3%	0	0%	91	2%
	Rescheduled by Hospital	N/A	N/A	N/A	N/A	N/A	N/A	N/A	N/A	N/A	N/A	N/A	N/A	2	3%	N/A	N/A	2	0%
	Total Scheduled Services	548	100%	1154	100%	1586	100%	279	100%	331	100%	224	100%	68	100%	3	100%	4193	100%

4	Outcome Metrics	Medical	Nursing	Mental Health	Reentry Services	Dental/Oral Surgery	Specialty Clinic - On Island	Specialty Clinic - Off Island	Substance Use	Total
4.	1 Percent completed	52%	85%	70%	96%	70%	71%	72%	100%	74%

5	Unscheduled Services	N
5.1	Sick Call Completed	940

#### RMSC

1	CHS Intakes (New Jail Admission)	n
	Completed CHS Intakes	105
1.2	Average time to completion once known to CHS (hours)	9.5

	Referrals made to mental health services from Intake	n
2.1	Referrals made to mental health services from Intake	55
2.2	Referrals seen within 72 hours	52
2.3	% seen within 72 hours	95%

	Scheduled Services		dical	Nur	sing	Mental	Health	Reentry	Services	Denta Sur	-	Specialty Isla	Clinic - On and	-	ty Clinic - Island	Substa	nce Use	То	tal
	Service Outcomes	N	%	N	%	N	%	N	%	N	%	N	%	N	%	N	%	N	%
	Seen	547	67%	2111	86%	1265	87%	359	84%	154	63%	357	58%	8	28%	156	99%	4957	80%
3	Refused & Verified	131	16%	98	4%	29	2%	2	0%	32	13%	55	9%	16	55%	0	0%	363	6%
	Not Produced	134	16%	251	10%	163	11%	61	14%	57	23%	206	33%	5	17%	0	0%	877	14%
	Rescheduled by CHS	7	1%	3	0%	5	0%	4	1%	1	0%	1	0%	0	0%	1	1%	22	0%
	Rescheduled by Hospital	N/A	N/A	N/A	N/A	N/A	N/A	N/A	N/A	N/A	N/A	N/A	N/A	0	0%	N/A	N/A	0	0%
	Total Scheduled Services	819	100%	2463	100%	1462	100%	426	100%	244	100%	619	100%	29	100%	157	100%	6219	100%

4	Outcome Metrics	Medical	Nursing	Mental Health	Reentry Services	Dental/Oral Surgery	Specialty Clinic - On Island	Specialty Clinic - Off Island	Substance Use	Total
4.	1 Percent completed	83%	90%	89%	85%	76%	67%	83%	99%	86%

5	Unscheduled Services	N
5.1	Sick Call Completed	919

#### XII. RNDC

1	CHS Intakes (New Jail Admission)	n
	Completed CHS Intakes	144
	Average time to completion once known to CHS (hours)	2.5

2	Referrals made to mental health services from Intake	n
2.1	Referrals made to mental health services from Intake	18
2.2	Referrals seen within 72 hours	18
2.3	% seen within 72 hours	100%

	Scheduled Services	Med	lical	Nur	sing	Mental	Health	Reentry	Services	Denta Sur	al/Oral gery		Clinic - On and	•	y Clinic - sland	Substa	nce Use	Tot	tal
	Service Outcomes	N	%	N	%	N	%	N	%	N	%	N	%	N	%	N	%	N	%
	Seen	117	76%	295	82%	710	62%	174	67%	149	69%	44	52%	2	20%	29	100%	1520	67%
3	Refused & Verified	12	8%	18	5%	56	5%	35	13%	34	16%	26	31%	2	20%	0	0%	183	8%
	Not Produced	22	14%	47	13%	363	32%	52	20%	32	15%	15	18%	6	60%	0	0%	537	24%
	Rescheduled by CHS	2	1%	1	0%	10	1%	0	0%	0	0%	0	0%	0	0%	0	0%	13	1%
	Rescheduled by Hospital	N/A	N/A	N/A	N/A	N/A	N/A	N/A	N/A	N/A	N/A	N/A	N/A	0	0%	N/A	N/A	0	0%
	Total Scheduled Services	153	100%	361	100%	1139	100%	261	100%	215	100%	85	100%	10	100%	29	100%	2253	100%

4	4 Outcome Metrics	Medical	Nursing	Mental Health	Reentry Services	Dental/Oral Surgery	Specialty Clinic - On Island	Specialty Clinic - Off Island	Substance Use	Total
4.	.1 Percent completed	84%	87%	67%	80%	85%	82%	40%	100%	76%

5	Unscheduled Services	N
5.1	Sick Call Completed	326

#### XIII. VCBC

1	CHS Intakes (New Jail Admission)	n
1.1	Completed CHS Intakes	330
1.2	Average time to completion once known to CHS (hours)	4.1

2	Referrals made to mental health services from Intake	n
2.1	Referrals made to mental health services from Intake	55
2.2	Referrals seen within 72 hours	52
2.3	% seen within 72 hours	95%

	Scheduled Services	Med	dical	Nur	sing	Mental	Health	Reentry	Services	Denta Sur	al/Oral gery		Clinic - On and	•	y Clinic - sland	Substa	nce Use	Tot	tal
	Service Outcomes	N	%	N	%	N	%	N	%	N	%	N	%	N	%	N	%	N	%
	Seen	216	75%	628	80%	694	78%	216	85%	121	53%	87	44%	21	57%	61	95%	2044	74%
3	Refused & Verified	45	16%	82	10%	2	0%	8	3%	29	13%	66	33%	7	19%	0	0%	239	9%
	Not Produced	23	8%	76	10%	187	21%	29	11%	79	34%	45	23%	9	24%	3	5%	451	16%
	Rescheduled by CHS	4	1%	0	0%	6	1%	1	0%	0	0%	1	1%	0	0%	0	0%	12	0%
	Rescheduled by Hospital	N/A	N/A	N/A	N/A	N/A	N/A	N/A	N/A	N/A	N/A	N/A	N/A	0	0%	N/A	N/A	0	0%
	Total Scheduled Services	288	100%	786	100%	889	100%	254	100%	229	100%	199	100%	37	100%	64	100%	2746	100%

4	1 Outcome Metrics	Medical	Nursing	Mental Health	Reentry Services	Dental/Oral Surgery	Specialty Clinic - On Island	Specialty Clinic - Off Island	Substance Use	Total
4.	1 Percent completed	91%	90%	78%	88%	66%	77%	76%	95%	83%

5	Unscheduled Services	N
5.1	Sick Call Completed	914

#### XIV. WF

1	CHS Intakes (New Jail Admission)	n
1.1	Completed CHS Intakes	0
177	Average time to completion once known to CHS (hours)	0.0

2	Referrals made to mental health services from Intake	n
2.1	Referrals made to mental health services from Intake	0
2.2	Referrals seen within 72 hours	0
2.3	% seen within 72 hours	0%

	Scheduled Services	Med	dical	Nur	sing	Mental	Health	Reentry	Services		al/Oral gery	1	Clinic - On and	-	y Clinic - sland	Substa	nce Use	Tot	tal
	Service Outcomes	N	%	N	%	N	%	N	%	N	%	N	%	N	%	N	%	N	%
	Seen	29	97%	412	99%	11	52%	2	100%	1	100%	4	100%	2	67%	2	100%	463	96%
3	Refused & Verified	0	0%	5	1%	5	24%	0	0%	0	0%	0	0%	0	0%	0	0%	10	2%
	Not Produced	1	3%	0	0%	2	10%	0	0%	0	0%	0	0%	1	33%	0	0%	4	1%
	Rescheduled by CHS	0	0%	0	0%	3	14%	0	0%	0	0%	0	0%	0	0%	0	0%	3	1%
	Rescheduled by Hospital	N/A	N/A	N/A	N/A	N/A	N/A	N/A	N/A	N/A	N/A	N/A	N/A	0	0%	N/A	N/A	0	0%
	Total Scheduled Services	30	100%	417	100%	21	100%	2	100%	1	100%	4	100%	3	100%	2	100%	480	100%

4	4 Outcome Metrics	Medical	Nursing	Mental Health	Reentry Services	Dental/Oral Surgery	Specialty Clinic - On Island	Specialty Clinic - Off Island	Substance Use	Total
4.	.1 Percent completed	97%	100%	76%	100%	100%	100%	67%	100%	99%

5	Unscheduled Services	N
5.1	Sick Call Completed	51

### Correctional Health Services

CHS Access Report: February 2020

Version: 4/23/20



#### I. Table of Contents

#### Contents

I.	Table of Contents	2
	Data Dictionary	
	Summary Data	
IV.	AMKC	5
٧.	EMTC	<del>(</del>
	GRVC	
	HOJC	
	MDC	
IX.	NIC	10
Χ.	OBCC	11
	RMSC	
	RNDC	13
		1.
XIII.	VCBC	12
ΧIV	WF	15

#### II. Data Dictionary

1	CHS Intakes (New Jail Admissions)	Definition
1.1	Completed CHS Intakes	Number of new jail admission intake encounters completed by CHS providers
1.2	Average time to completion once known to CHS (hours)	Number of hours between check-in by DOC and check-out by CHS for completed intake encounters (1.1)

2	Referrals made to mental health service	Definition
2.1	Referrals made to mental health service	All book and cases with an initial referral to mental health in reporting month. Facility-specific reports reference the housing facility at the time of
2.1	Referrals made to mental health service	the mental health referral was made.
2.2	IRETERRALS SEEN WITHIN 12 HOURS	For all book and cases where an initial referral to mental health occurs in reporting month (2.1), total number of book and cases who had a mental
2.2		health intake or psychiatric assessment where encounter date was <=72 hours from referral date.
2.3	Percent seen within 72 hours	2.2 divided by 2.1

		Scheduled services by discipline with outcomes	Definition
			-Shows direct, scheduled service encounters, total overall and by discipline, and disaggregates by outcome category recorded (N, %). Excludes encounters scheduled for discharged patients.
	3		-Specialty Clinic-On-Island encounters are for the following specialties: Audiology, Cardiology, Dermatology, Dialysis, ENT, Gynecology, Hand Specialist, ID Specialist, Nephrology, Neurology, Optometry, Orthopedic, Podiatry, Post Partum, Pre-Natal, Rehab Physical Therapy, Reproduction, Surgery
			-Specialty Clinic-Off-Island encounters are for the following specialties: Audiology, Breast, Cardiology, Cardiovascular, Chest, Dermatology, Endocrinology, ENT, Gastroenterology, General Surgery, Gynecology, Hand, Hematology, ID/Virology, Neurosurgery, Oncology, Ophthalmology, Oral Surgery, Orthopedic, Pain Management, Plastic Surgery, Podiatry, Renal, Rheumatology, Trauma, Urology, Vascular

4	Outcome Metrics	Definition
4.1	Percent completed	Sum of scheduled service outcomes "Seen" and "Refused & Verified" divided by "Total Scheduled Services"

5	Unscheduled Services	Definition
5.1	Sick call completed	Number of sick call encounters completed by CHS

### Correctional Health Services

#### III. Summary Data

1	CHS Intakes (New Jail Admission)	n
	Completed CHS Intakes	1674
	Average time to completion once known to CHS (hours)	5.3

2	Referrals made to mental health services from Intake	n
2.1	Referrals made to mental health services from Intake	394
2.2	Referrals seen within 72 hours	334
2.3	% seen within 72 hours	85%

	Scheduled Services	Med	lical	Nur	sing	Mental	Health	Reentry	Services	Denta Sur	•	Specialty (		Specialt Off Is	-	Substar	nce Use	Tot	tal
	Service Outcomes	N	%	N	%	N	%	N	%	N	%	N	%	N	%	N	%	N	%
	Seen	2402	64%	16960	73%	9180	75%	2976	75%	1093	52%	1170	46%	216	36%	1514	99%	35511	71%
3	Refused & Verified	634	17%	1424	6%	257	2%	193	5%	319	15%	525	21%	156	26%	2	0%	3510	7%
	Not Produced	699	19%	4882	21%	2611	21%	778	20%	671	32%	796	32%	186	31%	8	1%	10631	21%
	Rescheduled by CHS	36	1%	11	0%	179	1%	5	0%	6	0%	31	1%	4	1%	2	0%	274	1%
	Rescheduled by Hospital	N/A	N/A	N/A	N/A	N/A	N/A	N/A	N/A	N/A	N/A	N/A	N/A	34	6%	N/A	N/A	34	0%
	Total Scheduled Services	3771	100%	23277	100%	12227	100%	3952	100%	2089	100%	2522	100%	596	100%	1526	100%	49960	100%

4	Outcome Metrics	Medical	Nursing	Mental Health	Reentry Services	Dental/Oral Surgery	Specialty Clinic - On Island	Specialty Clinic - Off Island	Substance Use	Total
4.	1 Percent completed	81%	79%	77%	80%	68%	67%	62%	99%	78%

5	Unscheduled Services	N
5.1	Sick Call Completed	7138

#### IV. AMKC

1	CHS Intakes (New Jail Admission)	n
	Completed CHS Intakes	512
	Average time to completion once known to CHS (hours)	6.6

2	Referrals made to mental health services from Intake	n
2.1	Referrals made to mental health services from Intake	172
2.2	Referrals seen within 72 hours	150
2.3	% seen within 72 hours	87%

	Scheduled Services	Med	lical	Nur	sing	Mental	Health	Reentry	Services		l/Oral gery	Specialty Isla	Clinic - On and	•	y Clinic - sland	Substar	nce Use	Tot	tal
	Service Outcomes	N	%	N	%	N	%	N	%	N	%	N	%	N	%	N	%	N	%
	Seen	443	68%	3790	67%	2943	74%	1161	71%	266	51%	149	37%	51	33%	1175	99%	9978	70%
3	Refused & Verified	49	8%	341	6%	66	2%	41	3%	73	14%	92	23%	33	21%	0	0%	695	5%
	Not Produced	147	23%	1538	27%	913	23%	422	26%	184	35%	167	41%	58	37%	7	1%	3436	24%
	Rescheduled by CHS	8	1%	8	0%	50	1%	1	0%	2	0%	0	0%	2	1%	0	0%	71	1%
	Rescheduled by Hospital	N/A	N/A	N/A	N/A	N/A	N/A	N/A	N/A	N/A	N/A	N/A	N/A	11	7%	N/A	N/A	11	0%
	Total Scheduled Services	647	100%	5677	100%	3972	100%	1625	100%	525	100%	408	100%	155	100%	1182	100%	14191	100%

4	Outcome Metrics	Medical	Nursing	Mental Health	Reentry Services	Dental/Oral Surgery	Specialty Clinic - On Island	Specialty Clinic - Off Island	Substance Use	Total
4.1	Percent completed	76%	73%	76%	74%	65%	59%	54%	99%	75%

5	Unscheduled Services	N
5.1	Sick Call Completed	1767

#### V. EMTC

1	CHS Intakes (New Jail Admission)	n
1.1	Completed CHS Intakes	26
	Average time to completion once known to CHS (hours)	1.8

2	Referrals made to mental health services from Intake	n
	Referrals made to mental health services from Intake	3
2.2	Referrals seen within 72 hours	3
2.3	% seen within 72 hours	100%

	Scheduled Services	Med	lical	Nur	sing	Mental	Health	Reentry	Services		ıl/Oral gery		Clinic - On and	-	y Clinic - sland	Substa	nce Use	Tot	tal
	Service Outcomes	N	%	N	%	N	%	N	%	N	%	N	%	N	%	N	%	N	%
	Seen	53	76%	295	92%	185	80%	103	75%	37	59%	44	56%	1	14%	19	100%	737	80%
3	Refused & Verified	6	9%	12	4%	1	0%	14	10%	6	10%	25	32%	2	29%	0	0%	66	7%
	Not Produced	11	16%	13	4%	44	19%	21	15%	19	30%	10	13%	4	57%	0	0%	122	13%
	Rescheduled by CHS	0	0%	0	0%	0	0%	0	0%	1	2%	0	0%	0	0%	0	0%	1	0%
	Rescheduled by Hospital	N/A	N/A	N/A	N/A	N/A	N/A	N/A	N/A	N/A	N/A	N/A	N/A	0	0%	N/A	N/A	0	0%
	Total Scheduled Services	70	100%	320	100%	230	100%	138	100%	63	100%	79	100%	7	100%	19	100%	926	100%

4	Outcome Metrics	Medical	Nursing	Mental Health	Reentry Services	Dental/Oral Surgery	Specialty Clinic - On Island	Specialty Clinic - Off Island	Substance Use	Total
4.3	Percent completed	84%	96%	81%	85%	68%	87%	43%	100%	87%

5	Unscheduled Services	N
5.1	Sick Call Completed	143

#### VI. GRVC

1	CHS Intakes (New Jail Admission)	n
1.1	Completed CHS Intakes	0
1.2	Average time to completion once known to CHS (hours)	0.0

Γ.	_	Referrals made to mental health services	
4		from Intake	n
Ę	7.1	Referrals made to mental health services	0
4		from Intake	U
2	.2	Referrals seen within 72 hours	0
2	.3	% seen within 72 hours	0%

	Scheduled Services	Med	dical	Nur	sing	Mental	Health	Reentry	Services		l/Oral gery	1 '	Clinic - On and	=	y Clinic - sland	Substa	nce Use	Tot	tal
	Service Outcomes	N	%	N	%	N	%	N	%	N	%	N	%	N	%	N	%	N	%
	Seen	114	29%	966	29%	1107	75%	280	80%	74	33%	73	30%	27	29%	28	100%	2669	43%
3	Refused & Verified	195	50%	293	9%	19	1%	5	1%	38	17%	28	11%	22	24%	0	0%	600	10%
	Not Produced	80	21%	2077	62%	353	24%	62	18%	112	50%	146	59%	42	45%	0	0%	2872	47%
	Rescheduled by CHS	1	0%	0	0%	3	0%	1	0%	0	0%	0	0%	0	0%	0	0%	5	0%
	Rescheduled by Hospital	N/A	N/A	N/A	N/A	N/A	N/A	N/A	N/A	N/A	N/A	N/A	N/A	2	2%	N/A	N/A	2	0%
	Total Scheduled Services	390	100%	3336	100%	1482	100%	348	100%	224	100%	247	100%	93	100%	28	100%	6148	100%

4	1 Outcome Metrics	Medical	Nursing	Mental Health	Reentry Services	Dental/Oral Surgery	Specialty Clinic - On Island	Specialty Clinic - Off Island	Substance Use	Total
4	.1 Percent completed	79%	38%	76%	82%	50%	41%	53%	100%	53%

5	Unscheduled Services	N
5.1	Sick Call Completed	822

#### VII. HOJC

1	CHS Intakes (New Jail Admission)	n
1.1	Completed CHS Intakes	0
1.2	Average time to completion once known to CHS (hours)	0.0

2	Referrals made to mental health services from Intake	n
	Referrals made to mental health services from Intake	0
2.2	Referrals seen within 72 hours	0
2.3	% seen within 72 hours	0%

	Scheduled Services	Me	dical	Nur	rsing	Mental	l Health	Reentry	Services		al/Oral gery		Clinic - On and	-	y Clinic - sland	Substa	nce Use	То	tal
	Service Outcomes	N	%	N	%	N	%	N	%	N	%	N	%	N	%	N	%	N	%
	Seen	86	91%	90	94%	223	88%	109	100%	8	67%	0		1	33%	1	100%	518	91%
3	Refused & Verified	7	7%	2	2%	11	4%	0	0%	3	25%	0		2	67%	0	0%	25	4%
	Not Produced	1	1%	4	4%	11	4%	0	0%	1	8%	0		0	0%	0	0%	17	3%
	Rescheduled by CHS	0	0%	0	0%	9	4%	0	0%	0	0%	0		0	0%	0	0%	9	2%
	Rescheduled by Hospital	N/A	N/A	N/A	N/A	N/A	N/A	N/A	N/A	N/A	N/A	N/A	N/A	0	0%	N/A	N/A	0	0%
	Total Scheduled Services	94	100%	96	100%	254	100%	109	100%	12	100%	0	0%	3	100%	1	100%	569	100%

4	Outcome Metrics	Medical	Nursing	Mental Health	Reentry Services	Dental/Oral Surgery	Specialty Clinic - On Island	Specialty Clinic - Off Island	Substance Use	Total
4.1	Percent completed	99%	96%	92%	100%	92%		100%	100%	95%

	5	Unscheduled Services	N
[	5.1	Sick Call Completed	70

#### VIII. MDC

1	CHS Intakes (New Jail Admission)	n
1.1	Completed CHS Intakes	593
1.2	Average time to completion once known to CHS (hours)	4.7

	Referrals made to mental health services	_
	from Intake	n
2.1	Referrals made to mental health services	89
2.1	from Intake	69
2.2	Referrals seen within 72 hours	57
2.3	% seen within 72 hours	64%

	Scheduled Services	Med	lical	Nur	sing	Mental	Health	Reentry	Services		ıl/Oral gery	1 '	Clinic - On and	-	y Clinic - sland	Substar	nce Use	To	tal
	Service Outcomes	N	%	N	%	N	%	N	%	N	%	N	%	N	%	N	%	N	%
	Seen	237	65%	1348	67%	630	58%	210	57%	124	47%	85	37%	12	19%	4	67%	2650	60%
3	Refused & Verified	46	13%	140	7%	7	1%	32	9%	14	5%	32	14%	14	23%	2	33%	287	7%
	Not Produced	70	19%	534	26%	386	36%	127	34%	123	47%	112	49%	28	45%	0	0%	1380	31%
	Rescheduled by CHS	13	4%	1	0%	56	5%	1	0%	2	1%	1	0%	1	2%	0	0%	75	2%
	Rescheduled by Hospital	N/A	N/A	N/A	N/A	N/A	N/A	N/A	N/A	N/A	N/A	N/A	N/A	7	11%	N/A	N/A	7	0%
	Total Scheduled Services	366	100%	2023	100%	1079	100%	370	100%	263	100%	230	100%	62	100%	6	100%	4399	100%

4	Outcome Metrics	Medical	Nursing	Mental Health	Reentry Services	Dental/Oral Surgery	Specialty Clinic - On Island	Specialty Clinic - Off Island	Substance Use	Total
4.1	Percent completed	77%	74%	59%	65%	52%	51%	42%	100%	67%

5	Unscheduled Services	N
5.1	Sick Call Completed	615

#### IX. NIC

1	CHS Intakes (New Jail Admission)	n
	Completed CHS Intakes	1
	Average time to completion once known to CHS (hours)	0.0

,	Referrals made to mental health services	n		
	from Intake	"		
2.1	Referrals made to mental health services	0		
2.1	from Intake	U		
2.2	Referrals seen within 72 hours	0		
2.3	% seen within 72 hours	0%		

	Scheduled Services	Med	lical	Nur	sing	Mental	Health	Reentry	Services		al/Oral gery	1 ' '	Clinic - On and	•	y Clinic - sland	Substa	nce Use	Tot	tal
	Service Outcomes	N	%	N	%	N	%	N	%	N	%	N	%	N	%	N	%	N	%
	Seen	245	61%	6196	94%	426	85%	115	79%	24	32%	283	62%	49	45%	28	100%	7366	89%
3	Refused & Verified	112	28%	355	5%	5	1%	16	11%	35	47%	62	14%	30	28%	0	0%	615	7%
	Not Produced	47	12%	40	1%	66	13%	14	10%	16	21%	91	20%	20	19%	0	0%	294	4%
	Rescheduled by CHS	0	0%	0	0%	6	1%	0	0%	0	0%	17	4%	1	1%	0	0%	24	0%
	Rescheduled by Hospital	N/A	N/A	N/A	N/A	N/A	N/A	N/A	N/A	N/A	N/A	N/A	N/A	8	7%	N/A	N/A	8	0%
	Total Scheduled Services	404	100%	6591	100%	503	100%	145	100%	75	100%	453	100%	108	100%	28	100%	8307	100%

4	Outcome Metrics	Medical	Nursing	Mental Health	Reentry Services	Dental/Oral Surgery	Specialty Clinic - On Island	Specialty Clinic - Off Island	Substance Use	Total
4.3	Percent completed	88%	99%	86%	90%	79%	76%	73%	100%	96%

	5	Unscheduled Services	N
5	5.1	Sick Call Completed	762

#### X. OBCC

1	CHS Intakes (New Jail Admission)	n
	Completed CHS Intakes	1
	Average time to completion once known to CHS (hours)	8.1

2	Referrals made to mental health services from Intake	n
	Referrals made to mental health services from Intake	0
2.2	Referrals seen within 72 hours	0
2.3	% seen within 72 hours	0%

	Scheduled Services	Medical		Nursing		Mental Health		Reentry Services		Dental/Oral Surgery		Specialty Clinic - On Island		Specialty Clinic - Off Island		Substance Use		Total	
	Service Outcomes	N	%	N	%	N	%	N	%	N	%	N	%	N	%	N	%	N	%
	Seen	289	54%	943	76%	1074	70%	229	79%	179	63%	102	34%	36	42%	7	88%	2859	67%
3	Refused & Verified	44	8%	51	4%	51	3%	30	10%	26	9%	124	41%	26	30%	0	0%	352	8%
	Not Produced	196	37%	240	19%	383	25%	28	10%	81	28%	75	25%	18	21%	0	0%	1021	24%
	Rescheduled by CHS	5	1%	0	0%	34	2%	2	1%	0	0%	0	0%	0	0%	1	13%	42	1%
	Rescheduled by Hospital	N/A	N/A	N/A	N/A	N/A	N/A	N/A	N/A	N/A	N/A	N/A	N/A	6	7%	N/A	N/A	6	0%
	Total Scheduled Services	534	100%	1234	100%	1542	100%	289	100%	286	100%	301	100%	86	100%	8	100%	4280	100%

4	Outcome Metrics	Medical	Nursing	Mental Health	Reentry Services	Dental/Oral Surgery	Specialty Clinic - On Island	Specialty Clinic - Off Island	Substance Use	Total
4.1	Percent completed	62%	81%	73%	90%	72%	75%	72%	88%	75%

	5	Unscheduled Services	N
Γ:	5.1	Sick Call Completed	921

#### XI. RMSC

1	CHS Intakes (New Jail Admission)	n
1.1	Completed CHS Intakes	125
1.2	Average time to completion once known to CHS (hours)	6.7

2	Referrals made to mental health services from Intake	n
2.1	Referrals made to mental health services from Intake	60
2.2	Referrals seen within 72 hours	59
2.3	% seen within 72 hours	98%

	Scheduled Services	Me	Medical		Nursing		Mental Health		Reentry Services		Dental/Oral Surgery		Specialty Clinic - On Island		y Clinic - sland	Substance Use		Total	
	Service Outcomes	N	%	N	%	N	%	N	%	N	%	N	%	N	%	N	%	N	%
	Seen	532	72%	1814	82%	1213	89%	342	85%	120	57%	327	61%	12	63%	169	100%	4529	80%
3	Refused & Verified	109	15%	106	5%	27	2%	6	1%	51	24%	72	13%	7	37%	0	0%	378	7%
	Not Produced	98	13%	300	14%	119	9%	55	14%	38	18%	125	23%	0	0%	0	0%	735	13%
	Rescheduled by CHS	4	1%	2	0%	6	0%	0	0%	0	0%	10	2%	0	0%	0	0%	22	0%
	Rescheduled by Hospital	N/A	N/A	N/A	N/A	N/A	N/A	N/A	N/A	N/A	N/A	N/A	N/A	0	0%	N/A	N/A	0	0%
	Total Scheduled Services	743	100%	2222	100%	1365	100%	403	100%	209	100%	534	100%	19	100%	169	100%	5664	100%

4	Outcome Metrics	Medical	Nursing	Mental Health	Reentry Services	Dental/Oral Surgery	Specialty Clinic - On Island	Specialty Clinic - Off Island	Substance Use	Total
4.1	Percent completed	86%	86%	91%	86%	82%	75%	100%	100%	87%

5	Unscheduled Services	N
5.	Sick Call Completed	837

#### XII. RNDC

1	CHS Intakes (New Jail Admission)	n
	Completed CHS Intakes	130
	Average time to completion once known to CHS (hours)	3.0

2	Referrals made to mental health services from Intake	n
2.1	Referrals made to mental health services from Intake	23
2.2	Referrals seen within 72 hours	23
2.3	% seen within 72 hours	100%

	Scheduled Services	Medical		Nursing		Mental Health		Reentry Services		Dental/Oral Surgery		Specialty Clinic - On Island		Specialty Clinic - Off Island		Substance Use		Total	
	Service Outcomes	N	%	N	%	N	%	N	%	N	%	N	%	N	%	N	%	N	%
	Seen	127	72%	364	83%	751	74%	194	78%	129	64%	31	40%	5	25%	25	100%	1626	74%
3	Refused & Verified	26	15%	15	3%	68	7%	32	13%	43	21%	31	40%	11	55%	0	0%	226	10%
	Not Produced	22	13%	61	14%	197	19%	23	9%	30	15%	15	19%	4	20%	0	0%	352	16%
	Rescheduled by CHS	1	1%	0	0%	1	0%	0	0%	0	0%	0	0%	0	0%	0	0%	2	0%
	Rescheduled by Hospital	N/A	N/A	N/A	N/A	N/A	N/A	N/A	N/A	N/A	N/A	N/A	N/A	0	0%	N/A	N/A	0	0%
	Total Scheduled Services	176	100%	440	100%	1017	100%	249	100%	202	100%	77	100%	20	100%	25	100%	2206	100%

4	Outcome Metrics	Medical	Nursing	Mental Health	Reentry Services	Dental/Oral Surgery	Specialty Clinic - On Island	Specialty Clinic - Off Island	Substance Use	Total
4.1	Percent completed	87%	86%	81%	91%	85%	81%	80%	100%	84%

	5	Unscheduled Services	N
5	5.1	Sick Call Completed	308

#### XIII. VCBC

1	CHS Intakes (New Jail Admission)	n
1.1	Completed CHS Intakes	286
	Average time to completion once known to CHS (hours)	4.9

2	Referrals made to mental health services from Intake	n
2.1	Referrals made to mental health services from Intake	47
2.2	Referrals seen within 72 hours	42
2.3	% seen within 72 hours	89%

	Scheduled Services	Med	dical	Nur	sing	Mental	Health	Reentry	Services		ıl/Oral gery		Clinic - On and	-	y Clinic - sland	Substa	nce Use	Tot	tal
	Service Outcomes	N	%	N	%	N	%	N	%	N	%	N	%	N	%	N	%	N	%
	Seen	224	76%	591	78%	605	80%	232	84%	132	58%	74	39%	21	49%	57	97%	1936	74%
3	Refused & Verified	39	13%	95	13%	2	0%	17	6%	30	13%	59	31%	11	26%	0	0%	253	10%
	Not Produced	27	9%	73	10%	139	18%	26	9%	67	29%	54	28%	11	26%	1	2%	398	15%
	Rescheduled by CHS	4	1%	0	0%	13	2%	0	0%	0	0%	3	2%	0	0%	1	2%	21	1%
	Rescheduled by Hospital	N/A	N/A	N/A	N/A	N/A	N/A	N/A	N/A	N/A	N/A	N/A	N/A	0	0%	N/A	N/A	0	0%
	Total Scheduled Services	294	100%	759	100%	759	100%	275	100%	229	100%	190	100%	43	100%	59	100%	2608	100%

4	Outcome Metrics	Medical	Nursing	Mental Health	Reentry Services	Dental/Oral Surgery	Specialty Clinic - On Island	Specialty Clinic - Off Island	Substance Use	Total
4.:	1 Percent completed	89%	90%	80%	91%	71%	70%	74%	97%	84%

	Unscheduled Services	N
5.	Sick Call Completed	826

XIV. WF

1	CHS Intakes (New Jail Admission)	n
1.1	Completed CHS Intakes	0
1.2	Average time to completion once known to CHS (hours)	0.0

2	Referrals made to mental health services from Intake	n
	Referrals made to mental health services from Intake	0
2.2	Referrals seen within 72 hours	0
2.3	% seen within 72 hours	0%

	Scheduled Services	Med	dical	Nur	sing	Mental	Health	Reentry	Services		ıl/Oral gery		Clinic - On and	-	y Clinic - sland	Substa	nce Use	То	tal
	Service Outcomes	N	%	N	%	N	%	N	%	N	%	N	%	N	%	N	%	N	%
	Seen	52	98%	563	97%	23	96%	1	100%	0	0%	2	67%	3	75%	1	100%	645	97%
3	Refused & Verified	1	2%	14	2%	0	0%	0	0%	0	0%	0	0%	0	0%	0	0%	15	2%
	Not Produced	0	0%	2	0%	0	0%	0	0%	0	0%	1	33%	1	25%	0	0%	4	1%
	Rescheduled by CHS	0	0%	0	0%	1	4%	0	0%	1	100%	0	0%	0	0%	0	0%	2	0%
	Rescheduled by Hospital	N/A	N/A	N/A	N/A	N/A	N/A	N/A	N/A	N/A	N/A	N/A	N/A	0	0%	N/A	N/A	0	0%
	Total Scheduled Services	53	100%	579	100%	24	100%	1	100%	1	100%	3	100%	4	100%	1	100%	666	100%

4	Outcome Metrics	Medical	Nursing	Mental Health	Reentry Services	Dental/Oral Surgery	Specialty Clinic - On Island	Specialty Clinic - Off Island	Substance Use	Total
4.1	Percent completed	100%	100%	96%	100%	0%	67%	75%	100%	99%

	Unscheduled Services	N
5.	1 Sick Call Completed	67

# HEALTH+ HOSPITALS | Correctional Health Services

CHS Access Report: March 2020

Draft Version: 4/23/20



### Correctional Health Services

#### I. Table of Contents

#### Contents

I.	Table of Contents	
II.	Data Dictionary	
	Summary Data	
	AMKC	
٧.	EMTC	
VI.	GRVC	
VII.	HOJC	8
VIII.	MDC	
IX.	NIC	1(
Χ.	OBCC	1
XI.	RMSC	1
	RNDC	
	VCBC	
XIV.	WF	1

#### II. Data Dictionary

1	CHS Intakes (New Jail Admissions)	Definition
1.1	Completed CHS Intakes	Number of new jail admission intake encounters completed by CHS providers
1.2	Average time to completion once known to CHS (hours)	Number of hours between check-in by DOC and check-out by CHS for completed intake encounters (1.1)

2	Referrals made to mental health service	Definition
2.1	Referrals made to mental health service	All book and cases with an initial referral to mental health in reporting month. Facility-specific reports reference the housing facility at the time of
2.1	Referrals made to mental health service	the mental health referral was made.
2.2	IReferrals seen within 72 hours	For all book and cases where an initial referral to mental health occurs in reporting month (2.1), total number of book and cases who had a mental
2.2		health intake or psychiatric assessment where encounter date was <=72 hours from referral date.
2.3	Percent seen within 72 hours	2.2 divided by 2.1

		Scheduled services by discipline with outcomes	Definition
			-Shows direct, scheduled service encounters, total overall and by discipline, and disaggregates by outcome category recorded (N, %). Excludes encounters scheduled for discharged patients.
3	3		-Specialty Clinic-On-Island encounters are for the following specialties: Audiology, Cardiology, Dermatology, Dialysis, ENT, Gynecology, Hand Specialist, ID Specialist, Nephrology, Neurology, Optometry, Orthopedic, Podiatry, Post Partum, Pre-Natal, Rehab Physical Therapy, Reproduction, Surgery
			-Specialty Clinic-Off-Island encounters are for the following specialties: Audiology, Breast, Cardiology, Cardiovascular, Chest, Dermatology, Endocrinology, ENT, Gastroenterology, General Surgery, Gynecology, Hand, Hematology, ID/Virology, Neurosurgery, Oncology, Ophthalmology, Oral Surgery, Orthopedic, Pain Management, Plastic Surgery, Podiatry, Renal, Rheumatology, Trauma, Urology, Vascular

4	Outcome Metrics	Definition
4.1	Percent completed	Sum of scheduled service outcomes "Seen" and "Refused & Verified" divided by "Total Scheduled Services"

5	Unscheduled Services	Definition
5.1	Sick call completed	Number of sick call encounters completed by CHS

### Correctional Health Services

#### III. Summary Data

1	CHS Intakes (New Jail Admission)	n
	Completed CHS Intakes	1253
	Average time to completion once known to CHS (hours)	6.3

2	Referrals made to mental health services from Intake	n
2.1	Referrals made to mental health services from Intake	292
2.2	Referrals seen within 72 hours	268
2.3	% seen within 72 hours	92%

	Scheduled Services	Med	lical	Nur	sing	Mental	Health	Reentry	Services		al/Oral gery	Specialty Isla	Clinic - On and	•	y Clinic - sland	Substar	nce Use	Tot	al
	Service Outcomes	N	%	N	%	N	%	N	%	N	%	N	%	N	%	N	%	N	%
	Seen	2412	64%	19087	77%	8569	71%	2707	80%	873	49%	966	46%	152	24%	1066	99%	35832	72%
3	Refused & Verified	585	15%	1281	5%	215	2%	147	4%	276	15%	380	18%	98	16%	0	0%	2982	6%
	Not Produced	731	19%	4392	18%	2864	24%	532	16%	618	34%	676	32%	197	32%	1	0%	10011	20%
	Rescheduled by CHS	61	2%	7	0%	341	3%	3	0%	25	1%	59	3%	31	5%	8	1%	535	1%
	Rescheduled by Hospital	N/A	N/A	N/A	N/A	N/A	N/A	N/A	N/A	N/A	N/A	N/A	N/A	146	23%	N/A	N/A	146	0%
	Total Scheduled Services	3789	100%	24767	100%	11989	100%	3389	100%	1792	100%	2081	100%	624	100%	1075	100%	49506	100%

4	Outcome Metrics	Medical	Nursing	Mental Health	Reentry Services	Dental/Oral Surgery	Specialty Clinic - On Island	Specialty Clinic - Off Island	Substance Use	Total
4.1	Percent completed	79%	82%	73%	84%	64%	65%	40%	99%	78%

5	Unscheduled Services	N
5.1	Sick Call Completed	7638

#### IV. AMKC

1	CHS Intakes (New Jail Admission)	n
	Completed CHS Intakes	503
	Average time to completion once known to CHS (hours)	7.4

		Referrals made to mental health services from Intake	n
	2.1	Referrals made to mental health services from Intake	149
I	2.2	Referrals seen within 72 hours	136
	2.3	% seen within 72 hours	91%

	Scheduled Services	Med	lical	Nur	sing	Mental	Health	Reentry	Services		ıl/Oral gery		Clinic - On and	-	y Clinic - sland	Substa	nce Use	Tot	tal
	Service Outcomes	N	%	N	%	N	%	N	%	N	%	N	%	N	%	N	%	N	%
	Seen	400	65%	3679	73%	2715	74%	891	76%	288	53%	118	37%	24	20%	819	100%	8934	73%
3	Refused & Verified	83	13%	303	6%	35	1%	40	3%	104	19%	65	21%	11	9%	0	0%	641	5%
	Not Produced	127	21%	1071	21%	920	25%	235	20%	147	27%	130	41%	55	45%	1	0%	2686	22%
	Rescheduled by CHS	7	1%	1	0%	17	0%	0	0%	0	0%	3	1%	7	6%	0	0%	35	0%
	Rescheduled by Hospital	N/A	N/A	N/A	N/A	N/A	N/A	N/A	N/A	N/A	N/A	N/A	N/A	24	20%	N/A	N/A	24	0%
	Total Scheduled Services	617	100%	5054	100%	3687	100%	1166	100%	539	100%	316	100%	121	100%	820	100%	12320	100%

4	Outcome Metrics	Medical	Nursing	Mental Health	Reentry Services	Dental/Oral Surgery	Specialty Clinic - On Island	Specialty Clinic - Off Island	Substance Use	Total
4.1	Percent completed	78%	79%	75%	80%	73%	58%	29%	100%	78%

5	Unscheduled Services	N
5.1	Sick Call Completed	1810

#### V. EMTC

1	CHS Intakes (New Jail Admission)	n
	Completed CHS Intakes	3
	Average time to completion once known to CHS (hours)	3.0

.,	Referrals made to mental health services from Intake	n
2.1	Referrals made to mental health services from Intake	0
2.2	Referrals seen within 72 hours	0
2.3	% seen within 72 hours	0%

	Scheduled Services	Med	dical	Nur	rsing	Mental	l Health	Reentry	Services		ıl/Oral gery	Specialty Isla	Clinic - On and	=	y Clinic - sland	Substa	nce Use	Tot	tal
	Service Outcomes	N	%	N	%	N	%	N	%	N	%	N	%	N	%	N	%	N	%
	Seen	72	92%	343	98%	27	90%	2	100%	0		0		1	17%	3	100%	448	95%
3	Refused & Verified	2	3%	5	1%	0	0%	0	0%	0		0		0	0%	0	0%	7	1%
	Not Produced	4	5%	3	1%	2	7%	0	0%	0		0		2	33%	0	0%	11	2%
	Rescheduled by CHS	0	0%	0	0%	1	3%	0	0%	0		0		1	17%	0	0%	2	0%
	Rescheduled by Hospital	N/A	N/A	N/A	N/A	N/A	N/A	N/A	N/A	N/A	N/A	N/A	N/A	2	33%	N/A	N/A	2	0%
	Total Scheduled Services	78	100%	351	100%	30	100%	2	100%	0	0%	0	0%	6	100%	3	100%	470	100%

4	Outcome Metrics	Medical	Nursing	Mental Health	Reentry Services	Dental/Oral Surgery	Specialty Clinic - On Island	Specialty Clinic - Off Island	Substance Use	Total
4.1	Percent completed	95%	99%	90%	100%			17%	100%	97%

5	Unscheduled Services	N
5.1	Sick Call Completed	121

#### VI. GRVC

1	CHS Intakes (New Jail Admission)	n
1.1	Completed CHS Intakes	0
	Average time to completion once known to CHS (hours)	0.0

2	Referrals made to mental health services from Intake	n
	Referrals made to mental health services from Intake	0
2.2	Referrals seen within 72 hours	0
2.3	% seen within 72 hours	0%

	Scheduled Services	Med	dical	Nur	sing	Mental	Health	Reentry	Services		ıl/Oral gery	1 ' '	Clinic - On and	-	y Clinic - sland	Substa	nce Use	Tot	tal
	Service Outcomes	N	%	N	%	N	%	N	%	N	%	N	%	N	%	N	%	N	%
	Seen	138	33%	1418	37%	1096	62%	338	80%	49	22%	38	17%	17	17%	39	93%	3133	45%
3	Refused & Verified	128	30%	222	6%	22	1%	26	6%	21	10%	14	6%	13	13%	0	0%	446	6%
	Not Produced	141	33%	2189	57%	528	30%	56	13%	135	61%	164	74%	39	38%	0	0%	3252	46%
	Rescheduled by CHS	16	4%	2	0%	123	7%	0	0%	16	7%	7	3%	7	7%	3	7%	174	2%
	Rescheduled by Hospital	N/A	N/A	N/A	N/A	N/A	N/A	N/A	N/A	N/A	N/A	N/A	N/A	27	26%	N/A	N/A	27	0%
	Total Scheduled Services	423	100%	3831	100%	1769	100%	420	100%	221	100%	223	100%	103	100%	42	100%	7032	100%

4	Outcome Metrics	Medical	Nursing	Mental Health	Reentry Services	Dental/Oral Surgery	Specialty Clinic - On Island	Specialty Clinic - Off Island	Substance Use	Total
4.1	Percent completed	63%	43%	63%	87%	32%	23%	29%	93%	51%

5	Unscheduled Services	N
5.1	Sick Call Completed	728

#### VII. HOJC

1	CHS Intakes (New Jail Admission)	n
	Completed CHS Intakes	0
11/	Average time to completion once known to CHS (hours)	0.0

2	Referrals made to mental health services from Intake	n
2.1	Referrals made to mental health services from Intake	0
2.2	Referrals seen within 72 hours	0
2.3	% seen within 72 hours	0%

	Scheduled Services	Med	dical	Nur	sing	Mental	Health	Reentry	Services		al/Oral gery	Specialty Isla	Clinic - On and		y Clinic - sland	Substa	nce Use	Tot	tal
	Service Outcomes	N	%	N	%	N	%	N	%	N	%	N	%	N	%	N	%	N	%
	Seen	131	88%	151	95%	344	86%	152	100%	33	73%	0		2	50%	1	100%	814	90%
3	Refused & Verified	17	11%	4	3%	19	5%	0	0%	10	22%	0		2	50%	0	0%	52	6%
	Not Produced	1	1%	4	3%	21	5%	0	0%	2	4%	0		0	0%	0	0%	28	3%
	Rescheduled by CHS	0	0%	0	0%	15	4%	0	0%	0	0%	0		0	0%	0	0%	15	2%
	Rescheduled by Hospital	N/A	N/A	N/A	N/A	N/A	N/A	N/A	N/A	N/A	N/A	N/A	N/A	0	0%	N/A	N/A	0	0%
	Total Scheduled Services	149	100%	159	100%	399	100%	152	100%	45	100%	0	0%	4	100%	1	100%	909	100%

4	Outcome Metrics	Medical	Nursing	Mental Health	Reentry Services	Dental/Oral Surgery	Specialty Clinic - On Island	Specialty Clinic - Off Island	Substance Use	Total
4.1	Percent completed	99%	97%	91%	100%	96%		100%	100%	95%

5	Unscheduled Services						
5.1	Sick Call Completed	81					

#### VIII. MDC

1	CHS Intakes (New Jail Admission)	n
	Completed CHS Intakes	197
1.2	Average time to completion once known to CHS (hours)	6.7

2	Referrals made to mental health services from Intake	n
2.1	Referrals made to mental health services from Intake	28
2.2	Referrals seen within 72 hours	24
2.3	% seen within 72 hours	86%

	Scheduled Services	Med	dical	Nur	Nursing Mental Health Reentry Services Dental/Ora		-	·			Specialty Clinic - Off Island		Substance Use		Total				
	Service Outcomes	N	%	N	%	N	%	N	%	N	%	N	%	N	%	N	%	N	%
	Seen	145	59%	855	73%	435	65%	187	60%	90	54%	68	41%	8	16%	5	56%	1793	64%
3	Refused & Verified	19	8%	57	5%	3	0%	27	9%	16	10%	18	11%	7	14%	0	0%	147	5%
	Not Produced	71	29%	258	22%	207	31%	97	31%	62	37%	77	46%	22	43%	0	0%	794	28%
	Rescheduled by CHS	9	4%	1	0%	26	4%	1	0%	0	0%	4	2%	0	0%	4	44%	45	2%
	Rescheduled by Hospital	N/A	N/A	N/A	N/A	N/A	N/A	N/A	N/A	N/A	N/A	N/A	N/A	14	27%	N/A	N/A	14	1%
	Total Scheduled Services	244	100%	1171	100%	671	100%	312	100%	168	100%	167	100%	51	100%	9	100%	2793	100%

4	Outcome Metrics	Medical	Nursing	Mental Health	Reentry Services	Dental/Oral Surgery	Specialty Clinic - On Island	Specialty Clinic - Off Island	Substance Use	Total
4.:	1 Percent completed	67%	78%	65%	69%	63%	51%	29%	56%	69%

5	Unscheduled Services	N
5.1	Sick Call Completed	553

#### IX. NIC

1	CHS Intakes (New Jail Admission)	n
	Completed CHS Intakes	0
	Average time to completion once known to CHS (hours)	0.0

2	Referrals made to mental health services from Intake	n
2.1	Referrals made to mental health services from Intake	1
2.2	Referrals seen within 72 hours	1
2.3	% seen within 72 hours	100%

	Scheduled Services	Med	dical	Nur	sing	Mental	Health	Reentry	Services	Dental/Oral Surgery				-	pecialty Clinic - Off Island Substance Use		nce Use	Total	
	Service Outcomes	N	%	N	%	N	%	N	%	N	%	N	%	N	%	N	%	N	%
	Seen	214	56%	5789	95%	355	81%	133	83%	26	50%	221	63%	45	34%	7	100%	6790	89%
3	Refused & Verified	128	34%	243	4%	5	1%	5	3%	9	17%	38	11%	24	18%	0	0%	452	6%
	Not Produced	38	10%	49	1%	77	18%	23	14%	17	33%	66	19%	24	18%	0	0%	294	4%
	Rescheduled by CHS	1	0%	0	0%	0	0%	0	0%	0	0%	26	7%	5	4%	0	0%	32	0%
	Rescheduled by Hospital	N/A	N/A	N/A	N/A	N/A	N/A	N/A	N/A	N/A	N/A	N/A	N/A	35	26%	N/A	N/A	35	0%
	Total Scheduled Services	381	100%	6081	100%	437	100%	161	100%	52	100%	351	100%	133	100%	7	100%	7603	100%

4	Outcome Metrics	Medical	Nursing	Mental Health	Reentry Services	Dental/Oral Surgery	Specialty Clinic - On Island	Specialty Clinic - Off Island	Substance Use	Total
4.1	Percent completed	90%	99%	82%	86%	67%	74%	52%	100%	95%

5	Unscheduled Services	N
5.1	Sick Call Completed	711

#### X. OBCC

1	CHS Intakes (New Jail Admission)	n
	Completed CHS Intakes	0
	Average time to completion once known to	0.0
	CHS (hours)	

2	Referrals made to mental health services from Intake	n
2.1	Referrals made to mental health services from Intake	0
2.2	Referrals seen within 72 hours	0
2.3	% seen within 72 hours	0%

	Scheduled Services	Med	lical	Nur	sing	Mental	Health	Reentry	Services		al/Oral gery	1 ' '	Clinic - On and	=	y Clinic - sland	Substa	nce Use	Tot	tal
	Service Outcomes	N	%	N	%	N	%	N	%	N	%	N	%	N	%	N	%	N	%
	Seen	264	48%	1225	77%	1063	61%	235	76%	136	53%	78	33%	35	35%	2	100%	3038	63%
3	Refused & Verified	57	10%	40	3%	48	3%	25	8%	45	17%	97	42%	20	20%	0	0%	332	7%
	Not Produced	221	40%	328	21%	511	29%	50	16%	76	29%	53	23%	18	18%	0	0%	1257	26%
	Rescheduled by CHS	13	2%	1	0%	113	7%	0	0%	2	1%	5	2%	6	6%	0	0%	140	3%
	Rescheduled by Hospital	N/A	N/A	N/A	N/A	N/A	N/A	N/A	N/A	N/A	N/A	N/A	N/A	20	20%	N/A	N/A	20	0%
	Total Scheduled Services	555	100%	1594	100%	1735	100%	310	100%	259	100%	233	100%	99	100%	2	100%	4787	100%

4	Outcome Metrics	Medical	Nursing	Mental Health	Reentry Services	Dental/Oral Surgery	Specialty Clinic - On Island	Specialty Clinic - Off Island	Substance Use	Total
4.1	Percent completed	58%	79%	64%	84%	70%	75%	56%	100%	70%

5	Unscheduled Services	N
5.1	Sick Call Completed	1113

#### XI. RMSC

1	CHS Intakes (New Jail Admission)	n
	Completed CHS Intakes	97
	Average time to completion once known to CHS (hours)	6.9

2	Referrals made to mental health services from Intake	n
2.1	Referrals made to mental health services from Intake	43
2.2	Referrals seen within 72 hours	43
2.3	% seen within 72 hours	100%

	Scheduled Services	Med	lical	Nur	sing	Mental	Health	Reentry	Services		al/Oral gery		Clinic - On and	=	y Clinic - sland	Substa	nce Use	Tot	tal
	Service Outcomes	N	%	N	%	N	%	N	%	N	%	N	%	N	%	N	%	N	%
	Seen	547	79%	2462	90%	1133	89%	379	95%	103	60%	326	66%	2	17%	122	99%	5074	86%
3	Refused & Verified	77	11%	111	4%	29	2%	0	0%	36	21%	76	15%	4	33%	0	0%	333	6%
	Not Produced	51	7%	175	6%	90	7%	19	5%	33	19%	88	18%	3	25%	0	0%	459	8%
	Rescheduled by CHS	14	2%	1	0%	22	2%	0	0%	0	0%	4	1%	1	8%	1	1%	43	1%
	Rescheduled by Hospital	N/A	N/A	N/A	N/A	N/A	N/A	N/A	N/A	N/A	N/A	N/A	N/A	2	17%	N/A	N/A	2	0%
	Total Scheduled Services	689	100%	2749	100%	1274	100%	398	100%	172	100%	494	100%	12	100%	123	100%	5911	100%

4	Outcome Metrics	Medical	Nursing	Mental Health	Reentry Services	Dental/Oral Surgery	Specialty Clinic - On Island	Specialty Clinic - Off Island	Substance Use	Total
4.1	Percent completed	91%	94%	91%	95%	81%	81%	50%	99%	91%

5	Unscheduled Services	N
5.1	Sick Call Completed	1126

#### XII. RNDC

1	CHS Intakes (New Jail Admission)	n
1.1	Completed CHS Intakes	72
1.2	Average time to completion once known to CHS (hours)	4.0

2	Referrals made to mental health services from Intake	n
2.1	Referrals made to mental health services from Intake	12
2.2	Referrals seen within 72 hours	11
2.3	% seen within 72 hours	92%

	Scheduled Services	Medical		Nursing		Mental Health		Reentry Services		Dental/Oral Surgery		Specialty Clinic - On Island		Specialty Clinic - Off Island		Substance Use		Total	
	Service Outcomes	N	%	N	%	N	%	N	%	N	%	N	%	N	%	N	%	N	%
	Seen	164	67%	664	84%	724	71%	201	84%	85	57%	43	44%	5	23%	22	100%	1908	74%
3	Refused & Verified	39	16%	12	2%	46	5%	9	4%	23	16%	35	36%	4	18%	0	0%	168	7%
	Not Produced	41	17%	110	14%	230	23%	26	11%	34	23%	16	16%	6	27%	0	0%	463	18%
	Rescheduled by CHS	0	0%	0	0%	13	1%	2	1%	6	4%	4	4%	1	5%	0	0%	26	1%
	Rescheduled by Hospital	N/A	N/A	N/A	N/A	N/A	N/A	N/A	N/A	N/A	N/A	N/A	N/A	6	27%	N/A	N/A	6	0%
	Total Scheduled Services	244	100%	786	100%	1013	100%	238	100%	148	100%	98	100%	22	100%	22	100%	2571	100%

4	Outcome Metrics	Medical	Nursing	Mental Health	Reentry Services	Dental/Oral Surgery	Specialty Clinic - On Island	Specialty Clinic - Off Island	Substance Use	Total
4.1	Percent completed	83%	86%	76%	88%	73%	80%	41%	100%	81%

5	Unscheduled Services	N
5.1	Sick Call Completed	442

#### XIII. VCBC

1	CHS Intakes (New Jail Admission)	n
	Completed CHS Intakes	380
	Average time to completion once known to CHS (hours)	4.8

2	Referrals made to mental health services from Intake	n
2.1	Referrals made to mental health services from Intake	59
2.2	Referrals seen within 72 hours	53
2.3	% seen within 72 hours	90%

	Scheduled Services	Medical		Nursing		Mental Health		Reentry Services		Dental/Oral Surgery		Specialty Clinic - On Island		Specialty Clinic - Off Island		Substance Use		Total	
	Service Outcomes	N	%	N	%	N	%	N	%	N	%	N	%	N	%	N	%	N	%
	Seen	240	78%	904	72%	584	68%	177	82%	63	34%	73	38%	13	19%	46	100%	2100	67%
3	Refused & Verified	31	10%	154	12%	4	0%	14	6%	12	6%	36	19%	13	19%	0	0%	264	8%
	Not Produced	38	12%	190	15%	265	31%	26	12%	111	59%	79	41%	26	37%	0	0%	735	23%
	Rescheduled by CHS	0	0%	1	0%	9	1%	0	0%	1	1%	5	3%	2	3%	0	0%	18	1%
	Rescheduled by Hospital	N/A	N/A	N/A	N/A	N/A	N/A	N/A	N/A	N/A	N/A	N/A	N/A	16	23%	N/A	N/A	16	1%
	Total Scheduled Services	309	100%	1249	100%	862	100%	217	100%	187	100%	193	100%	70	100%	46	100%	3133	100%

4	Outcome Metrics	Medical	Nursing	Mental Health	Reentry Services	Dental/Oral Surgery	Specialty Clinic - On Island	Specialty Clinic - Off Island	Substance Use	Total
4.1	Percent completed	88%	85%	68%	88%	40%	56%	37%	100%	75%

5	Unscheduled Services	N
5.1	Sick Call Completed	877

XIV. WF

1	CHS Intakes (New Jail Admission)	n
1.1	Completed CHS Intakes	1
117	Average time to completion once known to CHS (hours)	0.0

2	Referrals made to mental health services from Intake	n
	Referrals made to mental health services from Intake	0
2.2	Referrals seen within 72 hours	0
2.3	% seen within 72 hours	0%

	Scheduled Services	Medical		Nursing		Mental Health		Reentry Services		Dental/Oral Surgery		Specialty Clinic - On Island		Specialty Clinic - Off Island		Substance Use		Total	
	Service Outcomes	N	%	N	%	N	%	N	%	N	%	N	%	N	%	N	%	N	%
	Seen	169	95%	1940	93%	120	85%	14	93%	0	0%	1	17%	0	0%	3	100%	2247	92%
3	Refused & Verified	6	3%	135	6%	4	3%	1	7%	0	0%	1	17%	0	0%	0	0%	147	6%
	Not Produced	2	1%	18	1%	15	11%	0	0%	1	100%	3	50%	2	67%	0	0%	41	2%
	Rescheduled by CHS	1	1%	0	0%	3	2%	0	0%	0	0%	1	17%	1	33%	0	0%	6	0%
	Rescheduled by Hospital	N/A	N/A	N/A	N/A	N/A	N/A	N/A	N/A	N/A	N/A	N/A	N/A	0	0%	N/A	N/A	0	0%
	Total Scheduled Services	178	100%	2093	100%	142	100%	15	100%	1	100%	6	100%	3	100%	3	100%	2441	100%

4	Outcome Metrics	Medical	Nursing	Mental Health	Reentry Services	Dental/Oral Surgery	Specialty Clinic - On Island	Specialty Clinic - Off Island	Substance Use	Total
4.1	Percent completed	98%	99%	87%	100%	0%	33%	0%	100%	98%

5	Unscheduled Services	N	
5.1	Sick Call Completed	197	

CHS Access Trend: Aug'19 to Mar'20

Draft Version: 4/23/20



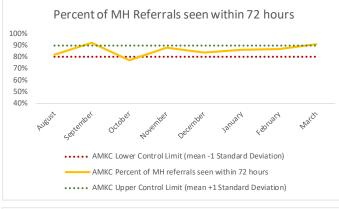
#### I. Table of Contents

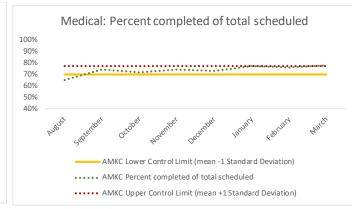
#### Contents

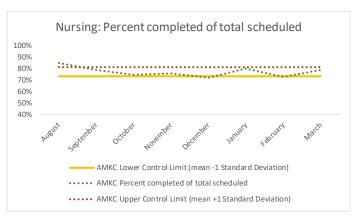
1.	Table of Contents
II.	AMKC3
	FLATC
III.	EMTC4
IV.	GRVC
٧.	HOJC6
1/1	MDC
VI.	WDC
VII.	NIC8
VIII.	OBCC9
IX	RMSC
171.	TWOC
Χ.	RNDC
V.	VCDC
XI.	VCBC
XII.	WF

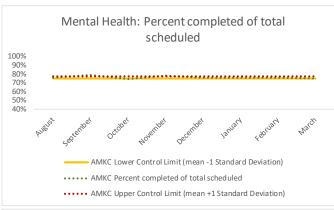


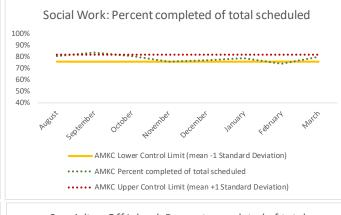
#### **AMKC**

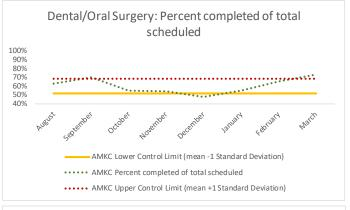


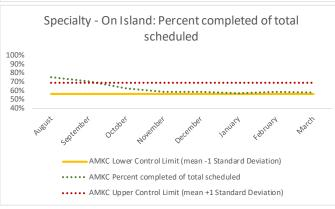


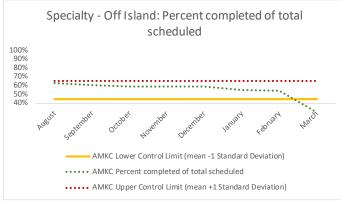


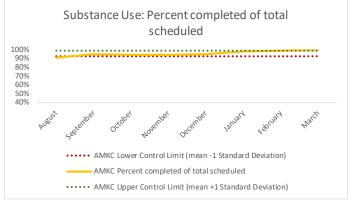








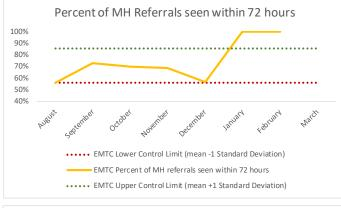


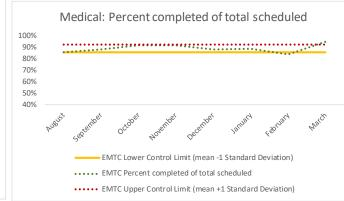


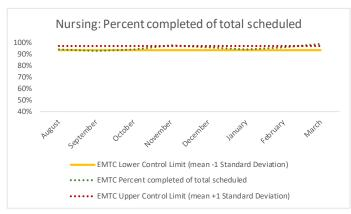


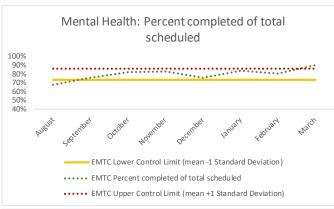
## Correctional Health Services

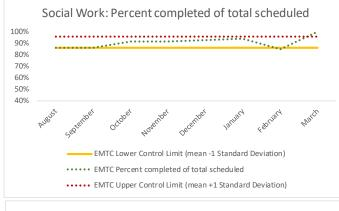
#### III. EMTC

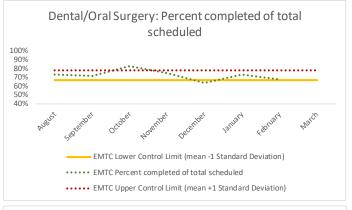


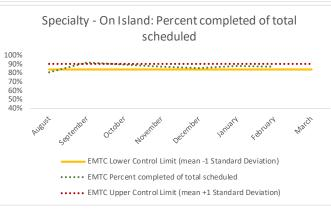


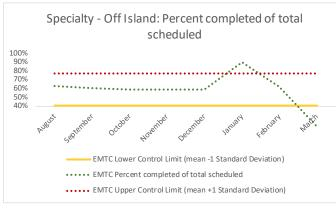


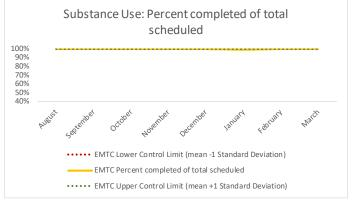






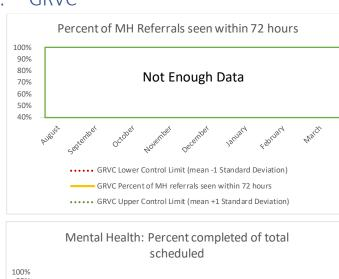


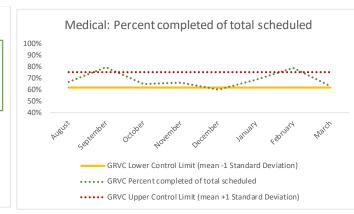


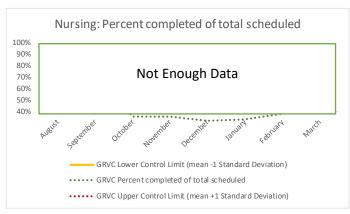


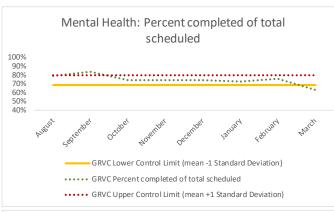


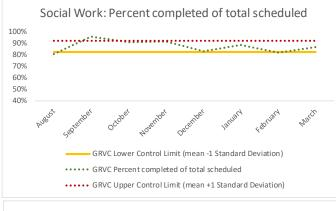
#### IV. GRVC

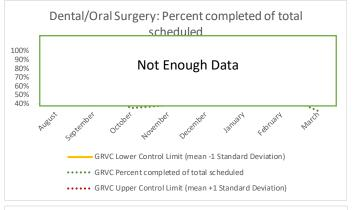


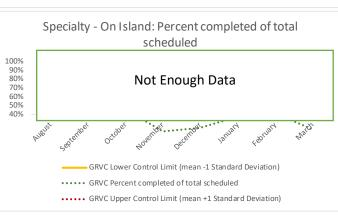


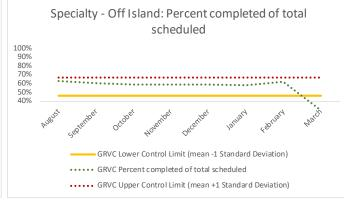


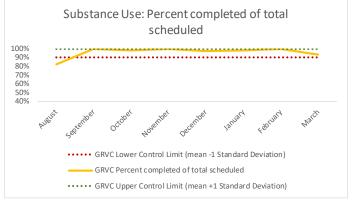








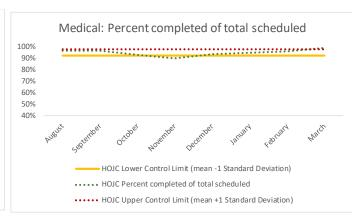


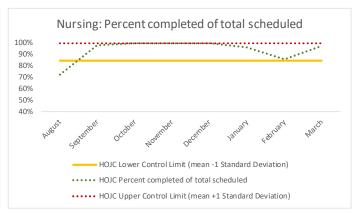


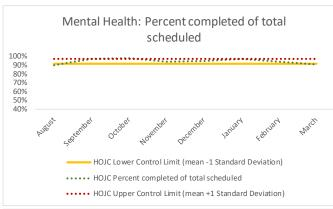


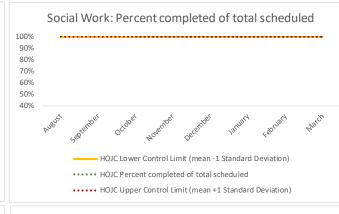
#### V. HOJC

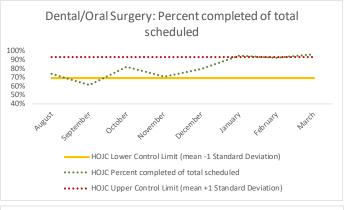


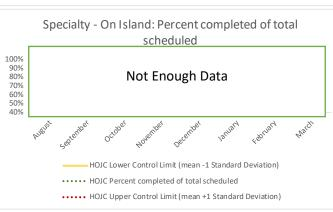


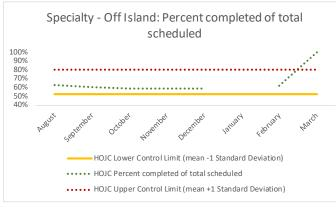









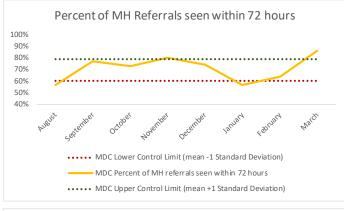


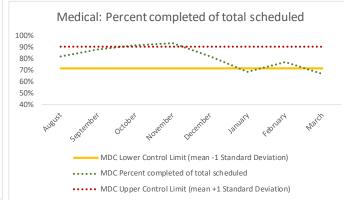


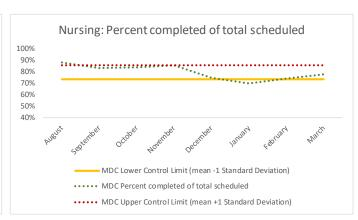


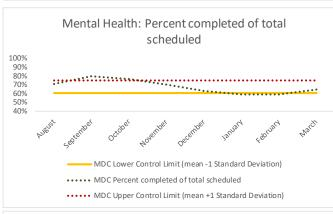


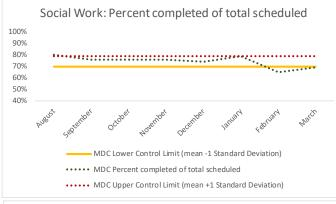
#### VI. MDC

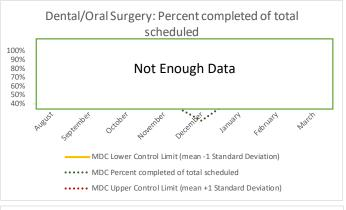


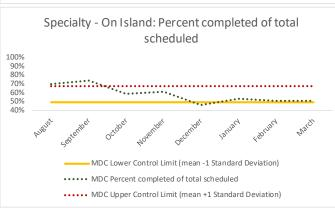


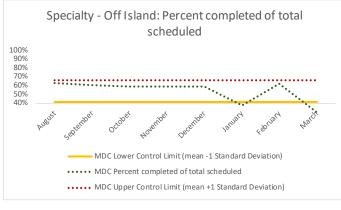


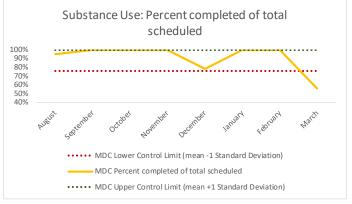






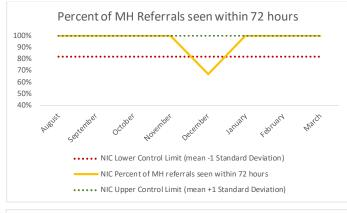


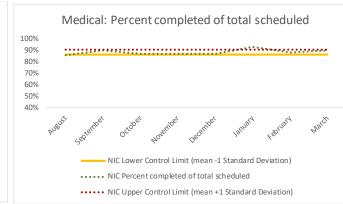


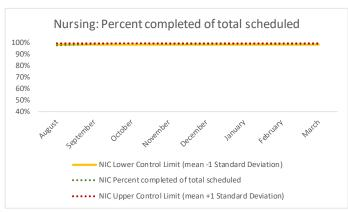


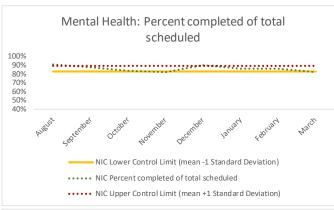


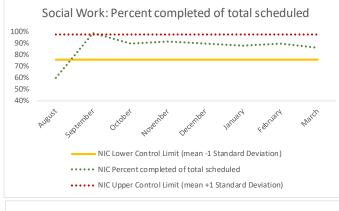
#### VII. NIC

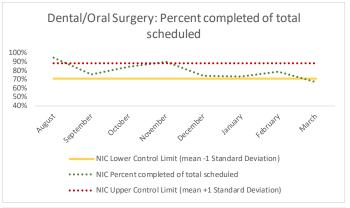


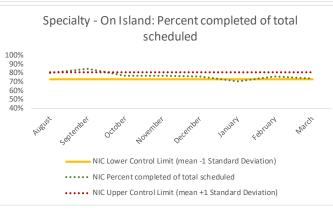


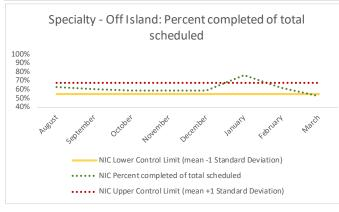


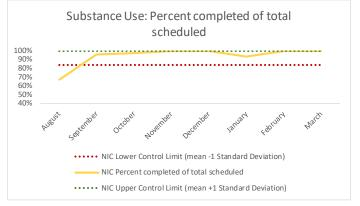








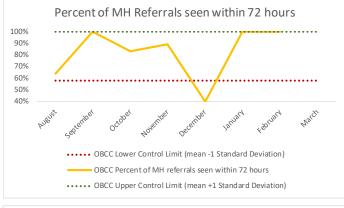


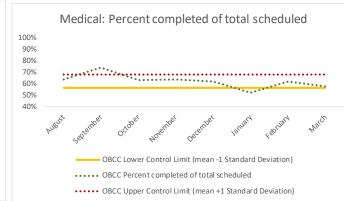


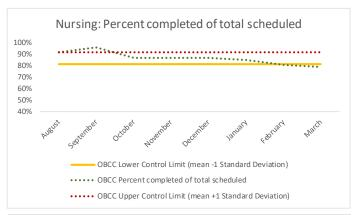


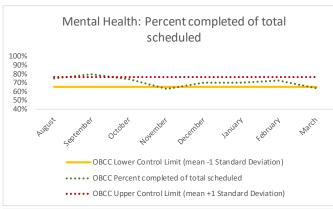
## Correctional Health Services

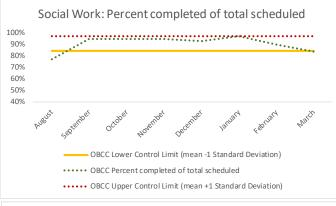
#### VIII. OBCC

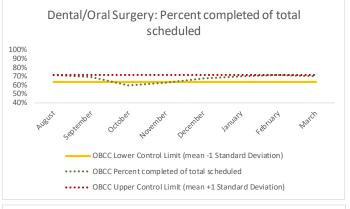


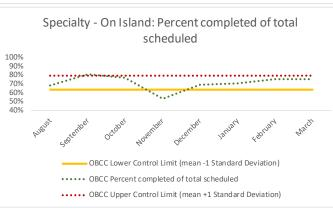


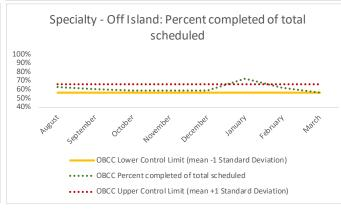


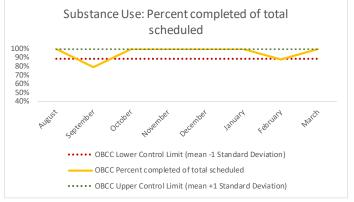








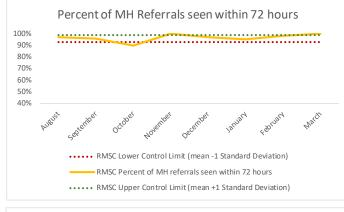


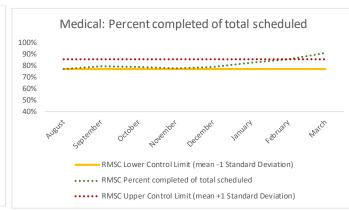


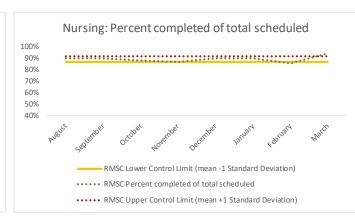


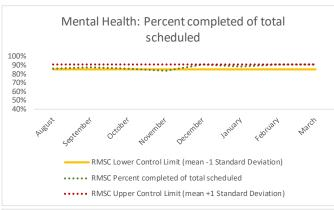
## Correctional Health Services

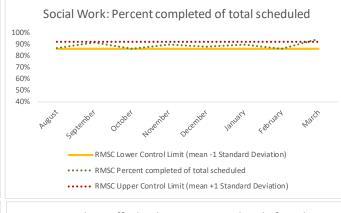
#### IX. RMSC

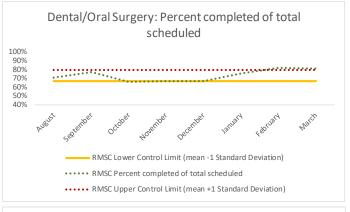


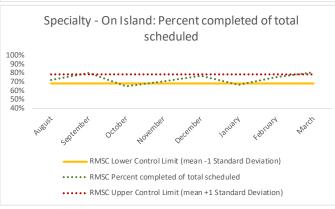


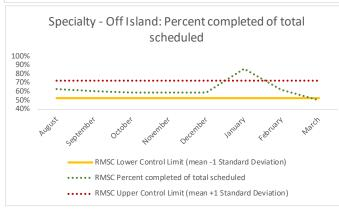


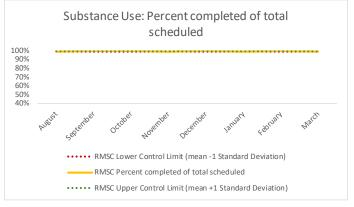






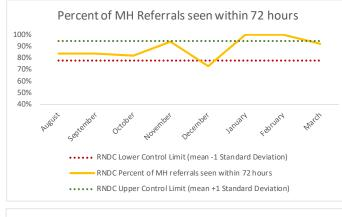


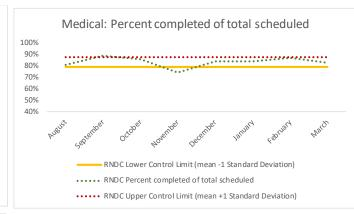


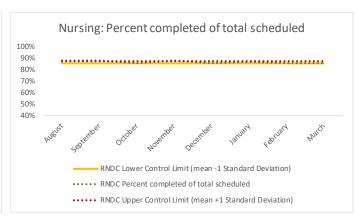


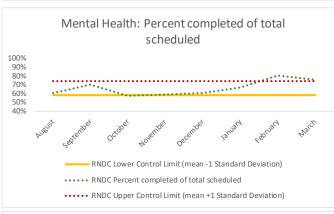


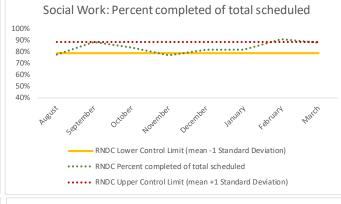
#### X. RNDC

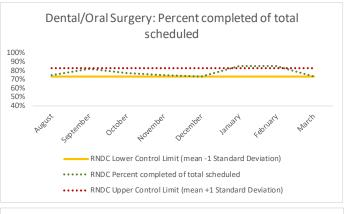


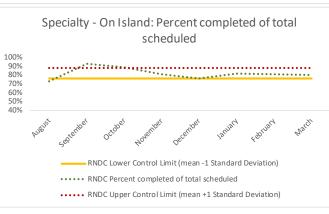


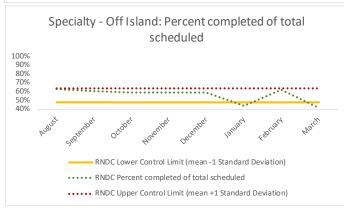


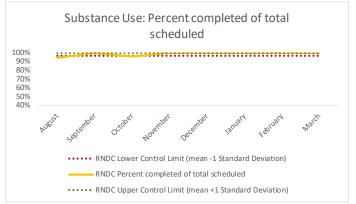






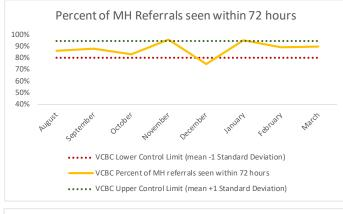


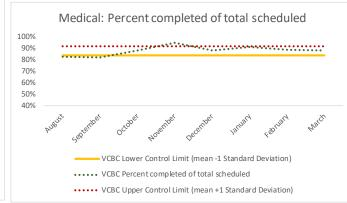


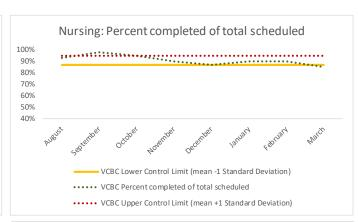


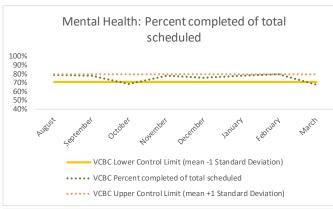


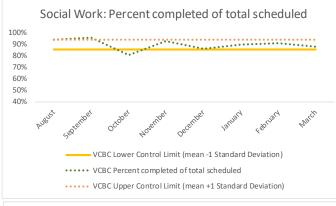
#### XI. VCBC

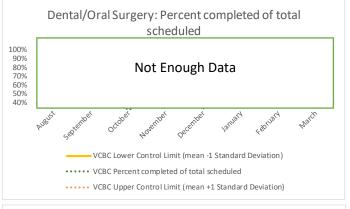


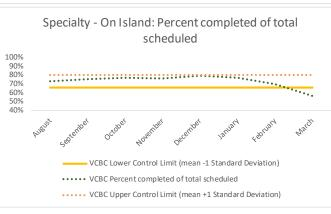


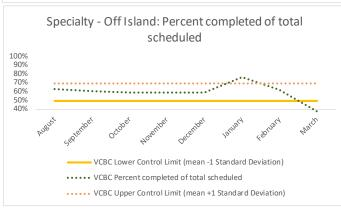


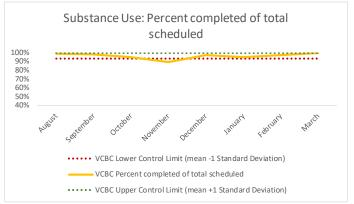














## | Correctional Health Services

XII. WF

