

Turning the corner

Vaccination rates



CDC mask guidance



Re-opening ...



The U.S. Economy: Slowly Recovering

Return to full employment has been slow

- Still 8.5 m jobs <u>below</u> pre-pandemic level
- Unemployment rate over 6%

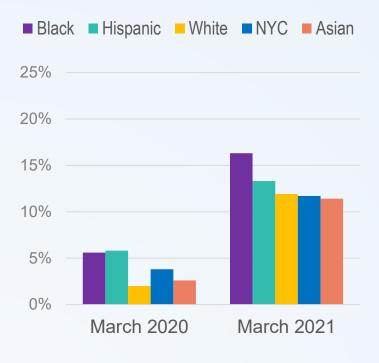


Causes

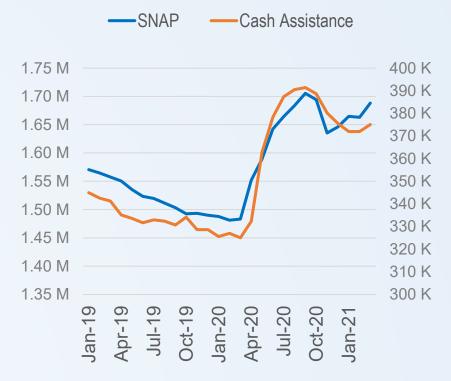
- Low wages
- Lack of childcare
- Supply bottlenecks/ capacity
- A changed labor market

NYC: Much More To Do For a Full Recovery

Unemployment Rateby Race/Ethnicity

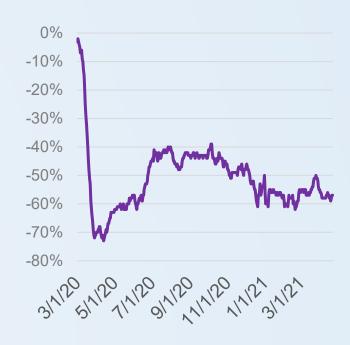


SNAP and Cash Assistance Recipients



Small Business Revenue

(Percent change from Jan. 2020)



Revenue update



Income and business taxes better than expected



Sales and hotel taxes still down



Continued weakness in real estate sector

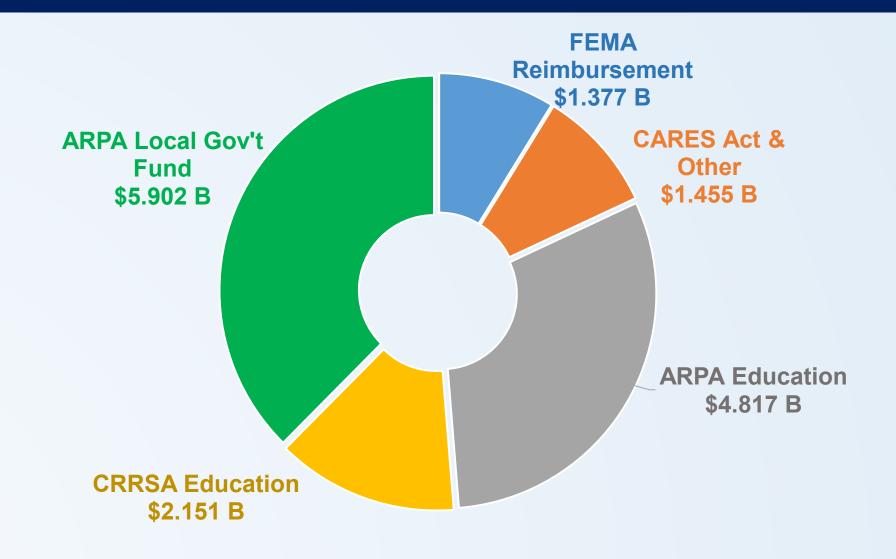
Executive Budget

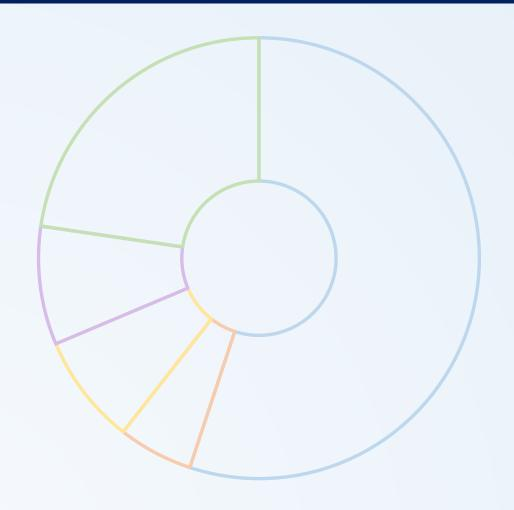


Executive Budget



Federal Stimulus in the Executive Budget: \$15.7 billion





Category

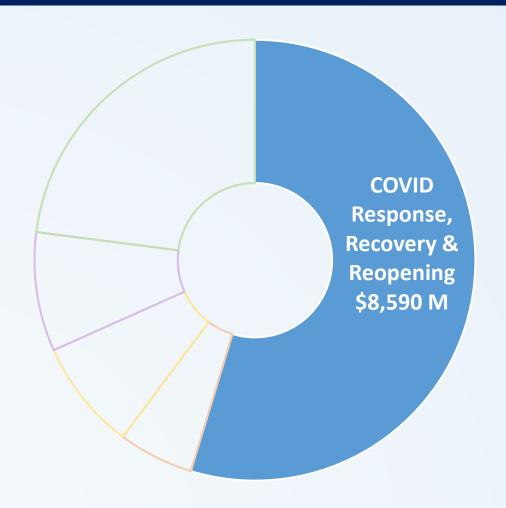
COVID Response, Recovery & Reopening

Restore Proposed Budget Cuts

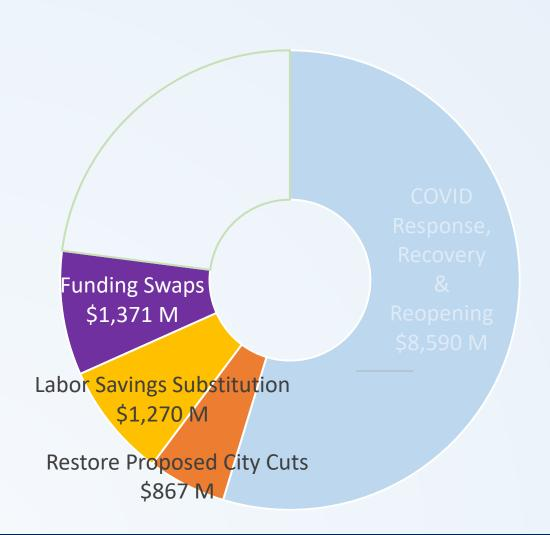
Labor Savings Substitution

Funding Swaps

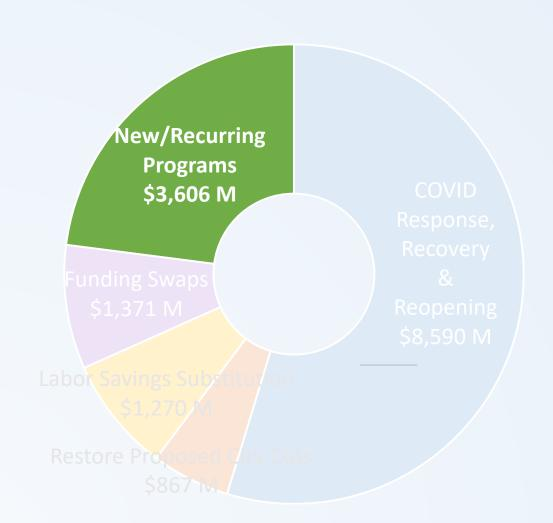
New/Recurring Programs



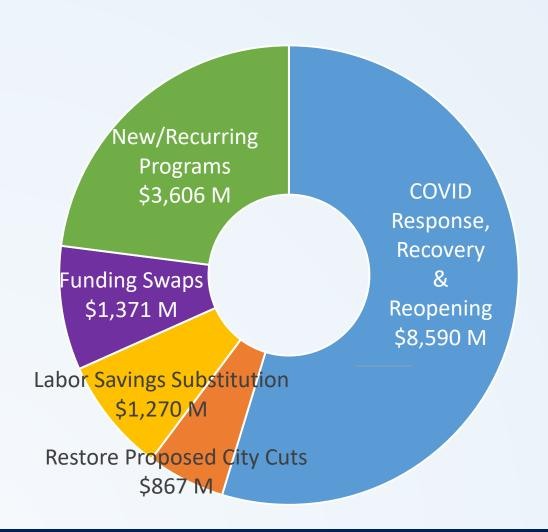
Public Health Response	\$2.254 B
Vaccination/Immunization	\$527 M
Test & Trace	\$304 M
School Re-Opening	\$251 M
Re-opening: Businesses & Individuals	\$2.776 B
Homelessness/Rental Assistance	\$744 M
Clean-up Corps	\$250 M
Small Business Assistance	\$213 M
Youth Programs	\$125 M
Emergency Food Assistance	\$162 M
Education	\$3.606 B



Restore Proposed Budget Cuts	\$867 M
Dept. of Education	\$682 M
Street Basket Collection	\$28 M
Hiring & Attrition Program	\$ 149 M
Labor Savings Substitution (FY 21 & 22)	\$1.270 B
Funding Swaps	\$1.371 B
Dept. of Sanitation	\$592 M
Dept. of Education	\$305 M
Dept. of Correction	\$280 M



New/Recurring Programs	\$3.606 B
Universal 3-K	\$1.936 B
Pre-K Special Ed	\$252 M
DOE Mental Health Supports	\$300 M
Other DOE	\$233 M
Senior Centers & Services	\$163 M
DOHMH Mobile Mental Health Treatment	\$160 M
Housing Court Access to Counsel	\$62 M
Nonprofit Indirect Cost Rate	\$306 M



Category	Amount
COVID Response, Recovery & Reopening	\$8.590 B
Restore Proposed Budget Cuts	\$867 M
Labor Savings Substitution	\$1.270 B
Funding Swaps	\$1.371 B
New/Recurring Programs	\$3.606 B
TOTAL	\$15.703 B

How should stimulus be used?



Economic recovery and reopening



Getting our fiscal house in order



Building the new economy of the future

Economic recovery and reopening

- Small businesses
- Minority-/women-owned businesses
- Creative sector
- Tourism sector

- Lost revenues
- Payroll, rent, utilities
- Re-configuring space
- Marketing





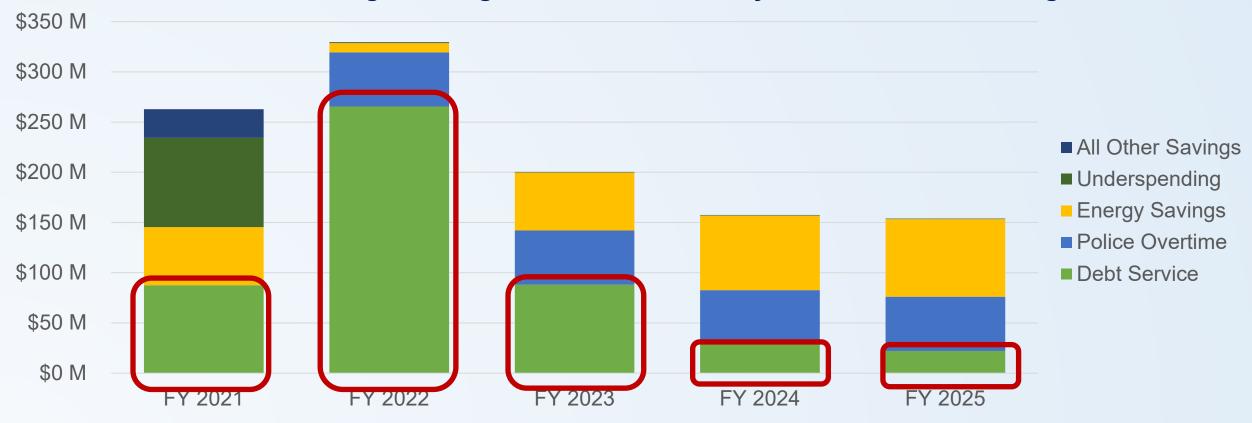






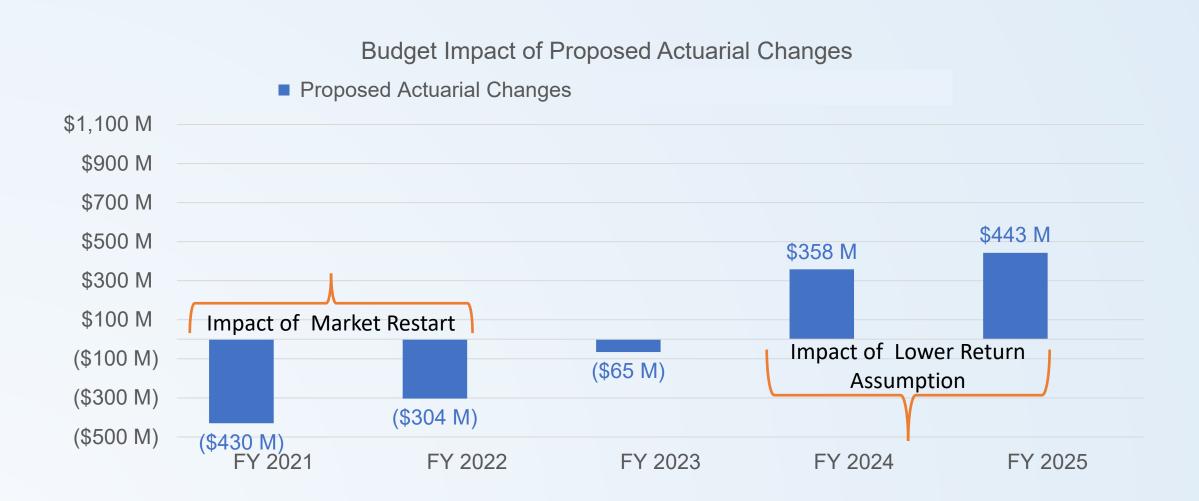


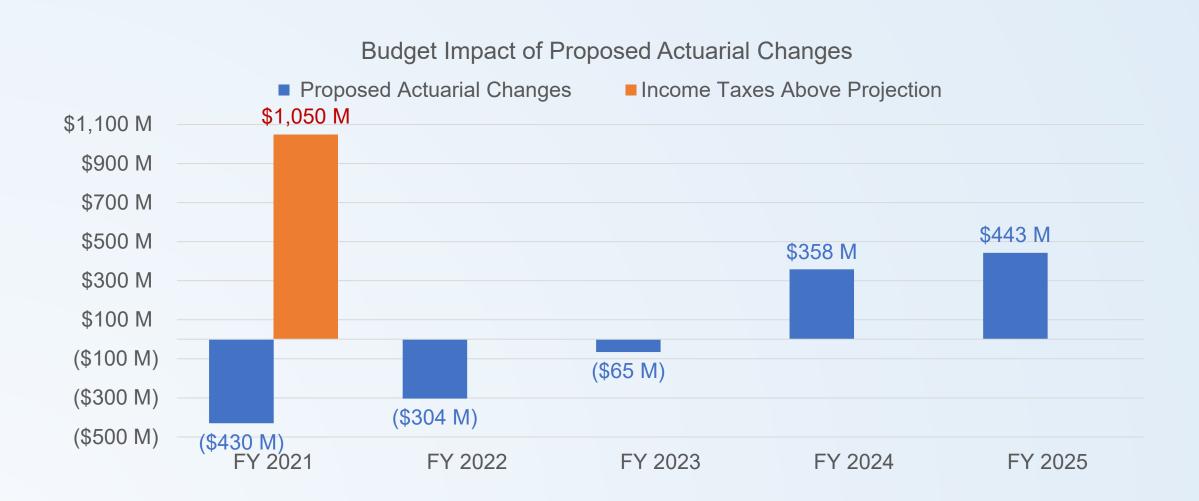
Executive Budget Savings Plan Relies Primarily on Debt Service Savings



Budget Cushion as Percent of Expenditures







Building the economy of the future

- Workforce training
- Stimulus for capital investments
 - Broadband access
 - Water and sewer
 - Climate resiliency
 - Streetscape transformations

